

# **Electricity North West Limited**

## **Use of System Charging Statement**

# NOTICE OF CHARGES

## Effective from 1st April 2019

Version 1.3

## **Version Control**

Version	Date	Description of version and any changes made
V1.0	15 December 2017	Final charges effective from 1 April 2019.
V1.1	11 February 2019	Charges updated to reflect Supplier of Last Resort Claim.
V1.2	26 February 2019	Charge updates. Added final LLFs.
V1.3	6 January 2020	New site specific customer tariffs added. New head office address.

A change-marked version of this statement can be provided upon request.

## Contents

1. Introduction	4
Validity period	5
Contact details	5
Supercustomer billing and payment	7 9
Site-specific billing and payment Application of capacity charges	9 11
Application of charges for excess reactive power	14
Incorrectly allocated charges	16
Generation charges for pre-2005 designated EHV properties	17
Provision of billing data	18
Out of area use of system charges Licensed distribution network operator charges	18 18
Licence exempt distribution networks	19
3. Schedule of charges for use of the distribution system	21
4. Schedule of line loss factors	22
Role of line loss factors in the supply of electricity	22
Calculation of line loss factors	22
Publication of line loss factors	23
5. Notes for Designated EHV Properties	24
EDCM LRIC nodal costs Charges for new Designated EHV Properties	24 24
Charges for amended Designated EHV Properties	24 24
Demand-side management	24
6. Electricity distribution rebates	26
7. Accounting and administration services	26
8. Charges for electrical plant provided ancillary to the grant of use of system	26
Appendix 1 - Glossary	27
Appendix 2 - Guidance notes	34
Background	34
Meter point administration	34
Your charges	36
Reducing your charges Reactive power and reactive power charges	36 37
Site-specific EDCM charges	37
Annex 1 - Schedule of charges for use of the distribution system by LV and HV	-
Designated Properties	40
Annex 2 - Schedule of charges for use of the distribution system by Designated EHV	
Properties (including LDNOs with Designated EHV Properties/end-users)	41
Annex 3 - Schedule of charges for use of the distribution system by preserved/additional	
LLF classes	50
Annex 4 - Charges applied to LDNOs with LV and HV end-users	51
Annex 5 - Schedule of line loss factors	55
Annex 6 - Addendum to charging statement detailing charges for new Designated EHV	<b>c</b> -
Properties	67

#### 1. Introduction

- 1.1. This statement tells you about our charges and the reasons behind them. It has been prepared consistent with Standard Licence Condition 14 of our Electricity Distribution Licence. The main purpose of this statement is to provide our schedule of charges<sup>1</sup> for the use of our Distribution System and to provide the schedule of adjustment factors<sup>2</sup> that should be applied in Settlement to account for losses from the Distribution System. We have also included guidance notes in Appendix 2 to help improve your understanding of the charges we apply.
- 1.2. Within this statement we use terms such as 'Users' and 'Customers' as well as other terms which are identified with initial capitalisation. These terms are defined in the glossary.
- 1.3. The charges in this statement are calculated using the Common Distribution Charging Methodology (CDCM) for Low Voltage and High Voltage (LV and HV) Designated Properties and the Extra High Voltage (EHV) Distribution Charging Methodology (EDCM) for Designated EHV Properties.
- 1.4. Separate charges are calculated depending on the characteristics of the connection and whether the use of the Distribution System is for demand or generation purposes. Where a generation connection is seen to support the Distribution System the charges will be negative and the Supplier will receive credits for exported energy.
- 1.5. The application of charges to premises can usually be referenced using the Line Loss Factor Class (LLFC) contained in the charge tables. Further information on how to identify and calculate the charge that will apply for your premises is provided in the guidance notes in Appendix 2.
- 1.6. All charges in this statement are shown **exclusive** of VAT. Invoices will include VAT at the applicable rate.
- 1.7. The annexes that form part of this statement are also available in spreadsheet format. This spreadsheet contains supplementary information used for charging purposes and a simple model to assist you to calculate charges. This spreadsheet can be downloaded from http://www.enwl.co.uk/our-services/use-of-system-charges.

<sup>&</sup>lt;sup>1</sup> Charges can be positive or negative.

<sup>&</sup>lt;sup>2</sup> Also known as Loss Adjustment Factors or Line Loss Factors.

#### Validity period

- 1.8. This charging statement is valid for services provided from the effective date stated on the front of the statement and remains valid until updated by a revised version or superseded by a statement with a later effective date.
- 1.9. When using this charging statement, care should be taken to ensure that the statement or statements covering the period that is of interest are used.
- 1.10. Notice of any revision to the statement will be provided to Users of our Distribution System. The latest statements can be downloaded from http://www.enwl.co.uk/our-services/use-of-system-charges.

#### Contact details

1.11. If you have any questions about this statement please contact us at this address:

Charging Manager
Electricity North West
Hartington Road
Preston
PR1 8LE
Email: electricitycommercialpolicy@enwl.co.uk
Telephone: 0843 311 4323

1.12. All enquiries regarding connection agreements and changes to maximum capacities should be addressed to:

Data Assurance Manager Electricity North West Hartington Road Preston PR1 8LE Email: terms&conditions@enwl.co.uk Telephone: 0843 311 4503

1.13. For all other queries please contact our Customer Contact Centre:

Electricity North West

PO Box 218

Warrington

#### WA3 6XG

Email: <u>enquiries@enwl.co.uk</u>

Telephone: 0800 195 4141; lines are open 24 hours, 365 days per year.

1.14. You can also find us on Facebook and Twitter at.

https://www.facebook.com/ElectricityNorthWest https://twitter.com/ElectricityNW

#### 2. Charge application and definitions

- 2.1. The following section details how the charges in this statement are applied and billed to Users of our Distribution System.
- 2.2. We utilise two billing approaches depending on the type of metering data received. The 'Supercustomer' approach is used for Non-Half Hourly (NHH) metered, NHH unmetered, Half Hourly (HH) metered premises with whole current metering systems and all domestic premises. The 'Site-specific' approach is used for non-domestic Current Transformer (CT) metered premises or pseudo HH unmetered premises.
- 2.3. Typically, NHH metered or HH metered premises with whole current Metering Systems are domestic and small businesses; Premises with non-domestic CT Metering Systems are generally larger businesses or industrial sites; and unmetered premises are normally streetlights.

#### Supercustomer billing and payment

- 2.4. Supercustomer billing and payment applies to Meter Point Administration Number (MPAN)s registered as NHH metered, NHH unmetered or aggregated HH metered. The Supercustomer approach makes use of aggregated data obtained from Suppliers using the 'Non Half Hourly Distribution Use of System (DUoS) Report' data flow.
- 2.5. Invoices are calculated on a periodic basis and sent to each User for whom we transport electricity through our Distribution System. Invoices are reconciled over a period of approximately 14 months to reflect later and more accurate consumption figures.
- 2.6. The charges are applied on the basis of the LLFC assigned to the MPAN, and the units consumed within the time periods specified in this statement. These time periods may not necessarily be the same as those indicated by the Time Pattern Regimes (TPRs) assigned to the Standard Settlement Configuration (SSC. All LLFCs are assigned at our sole discretion, based on the tariff application rules set out in the appropriate charging methodology or elsewhere in this statement. Please refer to the section 'Incorrectly allocated charges' on page 16 if you believe the allocated LLFC or tariff is incorrect

#### Supercustomer charges

2.7. Supercustomer charges include the following components:

- a fixed charge, pence/MPAN/day; there will only be one fixed charge applied to each MPAN; and
- unit charges, pence/kWh; more than one unit charge may apply depending on the type of tariff for which the MPAN is registered.
- 2.8. Users who supply electricity to a Customer whose MPAN is registered as Measurement Class A, B, F or G will be allocated the relevant charge structure set out in Annex 1.
- 2.9. Measurement Class A charges apply to Exit/Entry Points where NHH metering is used for Settlement.
- 2.10. Measurement Class B charges apply to Exit Points deemed to be suitable as Unmetered Supplies as permitted in the Electricity (Unmetered Supply) Regulations 2001<sup>3</sup> and where operated in accordance with Balancing and Settlement Code (BSC) procedure 520<sup>4</sup>.
- 2.11. Measurement Class F charges apply to Exit/Entry points at domestic premises where HH metering is used for Settlement.
- 2.12. Measurement Class G charges apply to Exit/Entry points at non-domestic premises with whole current metering systems where HH metering is used for Settlement.
- 2.13. Identification of the appropriate charge can be made by cross-reference to the LLFC.
- 2.14. Valid Settlement PC/SSC/Meter Timeswitch Code (MTC) combinations for LLFCs where the Metering System is Measurement Class A and B are detailed in Market Domain Data (MDD).
- 2.15. Where an MPAN has an invalid Settlement combination, the 'Domestic Unrestricted' fixed and unit charges will be applied as default until the invalid combination is corrected. Where there are multiple SSC/TPR combinations, the default 'Domestic Unrestricted' fixed and unit charges will be applied for each invalid SSC/TPR combination.

<sup>&</sup>lt;sup>3</sup> The Electricity (Unmetered Supply) Regulations 2001 available from <u>http://www.legislation.gov.uk/uksi/2001/3263/made</u> <sup>4</sup> Balancing and Settlement Code Procedures on unmetered supplies are available from <u>https://www.elexon.co.uk/bsc-related-documents/related-documents/bscps/</u>

- 2.16. The time periods for unit charges where the Metering System is Measurement Class A and B are as specified by the SSC. To determine the appropriate charge rate for each SSC/TPR a lookup table is provided in the spreadsheet that accompanies this statement<sup>5</sup>.
- 2.17. The time periods for unit charges where the Metering System is Measurement Class F and G are set out in the table 'Time Bands for Half Hourly Metered Properties' in Annex 1.
- 2.18. The 'Domestic Off-Peak' and 'Small Non-Domestic Off-Peak' charges are additional to either an unrestricted or a two-rate charge.

#### Site-specific billing and payment

- 2.19. Site-specific billing and payment applies to Measurement Class C, D and E Metering Systems. The site-specific billing and payment approach to Use of System (UoS) billing makes use of HH metering data at premises level received through Settlement.
- 2.20. Invoices are calculated on a periodic basis and sent to each User for whom we transport electricity through our Distribution System. Where an account is based on estimated data, the account shall be subject to any adjustment that may be necessary following the receipt of actual data from the User.
- 2.21. The charges are applied on the basis of the LLFCs assigned to the MPAN (or the Metering System Identifier (MSID) for Central Volume Allocation (CVA) sites), and the units consumed within the time periods specified in this statement. Where MPANs have not been associated, for example when multiple points of connection fed from different sources are used for a single site, the relevant number of fixed charges will be applied.
- 2.22. All LLFCs are assigned at our sole discretion, based on the tariff application rules set out in the appropriate charging methodology or elsewhere in this statement. Please refer to the section 'Incorrectly allocated charges' on page 16 if you believe the allocated LLFC or tariff is incorrect. Where an incorrectly applied LLFC is identified, we may at our sole discretion apply the correct LLFC and/or charges.

<sup>&</sup>lt;sup>5</sup> [DNO name] - Schedule of charges and other tables – Version[X].xlsx

#### Site-specific billed charges

2.23. Site-specific billed charges may include the following components:

- a fixed charge, pence/MPAN/day or pence/MSID/day;
- a capacity charge, pence/kVA/day, for Maximum Import Capacity (MIC) and/or Maximum Export Capacity (MEC);
- an excess capacity charge, pence/kVA/day, if a site exceeds its MIC and/or MEC;
- unit charges, pence/kWh, more than one unit charge may be applied; and
- an excess reactive power charge, pence/kVArh, for each unit in excess of the reactive charge threshold.
- 2.24. Users who wish to supply electricity to Customers whose Metering System is Measurement Class C, D or E or is settled via CVA will be allocated the relevant charge structure dependent upon the voltage and location of the Metering Point.
- 2.25. Measurement Class C, E or CVA charges apply to Exit/Entry Points where HH metering data is used for Settlement purposes for non-domestic sites that have CT metering.
- 2.26. Measurement Class D charges apply to Exit Points deemed to be suitable as Unmetered Supplies as permitted in the Electricity (Unmetered Supply) Regulations 2001<sup>6</sup> and where operated in accordance with BSC procedure 520<sup>7</sup>.
- 2.27. Fixed charges are generally levied on a pence per MPAN/MSID per day basis. Where two or more HH MPANs/MSIDs are located at the same point of connection (as identified in the Connection Agreement), with the same LLFC, and registered to the same Supplier, only one daily fixed charge will be applied.
- 2.28. LV and HV Designated Properties will be charged in accordance with the CDCM and allocated the relevant charge structure set out in Annex 1.

<sup>&</sup>lt;sup>6</sup> The Electricity (Unmetered Supply) Regulations 2001 available from <u>http://www.legislation.gov.uk/uksi/2001/3263/made</u> <sup>7</sup> Balancing and Settlement Code Procedures on unmetered supplies and available from <u>https://www.elexon.co.uk/bsc-</u> related-documents/related-documents/bscps/

- 2.29. LV and HV Designated Properties which utilise a combination of Intermittent or Non-Intermittent generation technologies metered through a single MPAN/MSID will be allocated the Non-Intermittent generation tariff unless the combined installed capacity, as evidenced in ratings contained in the Connection Agreement, for Intermittent generation technologies is higher than the combined installed capacity for Non-Intermittent generation technologies, in which case the Intermittent generation tariff will be allocated.
- 2.30. Designated EHV Properties will be charged in accordance with the EDCM and allocated the relevant charge structure set out in Annex 2.
- 2.31. Where LV and HV Designated Properties or Designated EHV Properties have more than one point of connection (as identified in the Connection Agreement) then separate charges will be applied to each point of connection.
- 2.32. Due to the seasonal nature of charges for Unmetered Supplies, changes between Measurement Classes B and D (or vice versa) shall not be agreed except with effect from 1 April in any charging year.

#### Time periods for half hourly metered properties

- 2.33. The time periods for the application of unit charges to LV and HV Designated Properties that are HH metered are detailed in Annex 1. We have not issued a notice to change the time bands.
- 2.34. The time periods for the application of unit charges to Designated EHV Properties are detailed in Annex 2. We have not issued a notice to change the time bands.

#### Time periods for pseudo half hourly unmetered properties

2.35. The time periods for the application of unit charges to Unmetered Supply Exit Points that are pseudo HH metered are detailed in Annex 1. We have not issued a notice to change the time bands.

#### Application of capacity charges

2.36. The following sections explain the application of capacity charges and exceeded capacity charges.

#### Chargeable capacity

2.37. The chargeable capacity is, for each billing period, the MIC/MEC, as detailed below.

- 2.38. The MIC/MEC will be agreed with us at the time of connection or pursuant to a later change in requirements. Following such an agreement (be it at the time of connection or later) no reduction in MIC/MEC will be allowed for a 12 month period.
- 2.39. Reductions to the MIC and/or MEC may only be permitted once in a 12 month period. Where the MIC and/or MEC is reduced the new lower level will be agreed with reference to the level of the Customer's maximum demand. The new MIC and/or MEC will be applied from the start of the next billing period after the date that the request was received. It should be noted that, where a new lower level is agreed, the original capacity may not be available in the future without the need for network reinforcement and associated charges.
- 2.40. In the absence of an agreement, the chargeable capacity, save for error or omission, will be based on the last MIC and/or MEC previously agreed by the distributor for the relevant premises' connection. A Customer can seek to agree or vary the MIC and/or MEC by contacting us using the contact details in section 0.

#### **Exceeded capacity**

2.41. Where a Customer takes additional unauthorised capacity over and above the MIC/MEC, the excess will be classed as exceeded capacity. The exceeded portion of the capacity will be charged at the excess capacity charge p/kVA/day rate, based on the difference between the MIC/MEC and the actual capacity used. This will be charged for the full duration of the billing period in which the breach occurs.

#### Demand exceeded capacity

Demand exceeded capacity =  $max(2 \times \sqrt{AI^2 + max(RI, RE)^2} - MIC, 0)$ 

Where:

AI = Active import (kWh)

RI = Reactive import (kVArh)

RE = Reactive export (kVArh)

MIC = Maximum import capacity (kVA)

2.42. Only reactive import and reactive export values occurring at times of active import are used in the calculation. Where data for two or more MPANs is

aggregated for billing purposes the HH consumption values are summated prior to the calculation above. For sites which are importing and exporting in the same HH, i.e. where active import is not equal to zero and active export is not equal to zero, use zero for reactive import and reactive export when calculating capacity taken.

2.43. This calculation is completed for every half hour and the maximum value from the billing period is applied.

#### **Generation exceeded capacity**

Generation exceeded capacity = max( $2 \times \sqrt{AE^2 + max(RI, RE)^2} - MEC, 0$ )

Where:

AE = Active export (kWh)

RI = Reactive import (kVArh)

RE = Reactive export (kVArh)

MEC = Maximum export capacity (kVA)

- 2.44. Only reactive import and reactive export values occurring at times of active export are used in the calculation. Where data for two or more MPANs is aggregated for billing purposes the HH consumption values occurring at times of kWh export are summated prior to the calculation above. For sites which are importing and exporting in the same HH, i.e. where active import is not equal to zero and active export is not equal to zero, use zero for reactive import and reactive export when calculating capacity taken.
- 2.45. This calculation is completed for every half hour and the maximum value from the billing period is applied.

#### Standby capacity for additional security on site

2.46. Where standby capacity charges are applied, the charge will be set at the same rate as that applied to normal MIC. Should a Customer's request for additional security of supply require the provision of capacity from two different sources, we reserve the right to charge for the capacity held at each source.

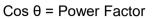
#### Minimum capacity levels

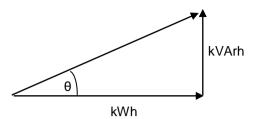
2.47. There is no minimum capacity threshold.

#### Application of charges for excess reactive power

2.48. When an individual HH metered MPAN's reactive power (measured in kVArh) at LV and HV Designated Properties exceeds 33% of its total active power (measured in kWh), excess reactive power charges will apply. This threshold is equivalent to an average power factor of 0.95 during the period. Any reactive units in excess of the 33% threshold are charged at the rate appropriate to the particular charge.

2.49. Power Factor is calculated as follows:





2.50. The chargeable reactive power is calculated as follows:

#### Demand chargeable reactive power

Demand chargeable kVArh = max 
$$\left( \max(RI,RE) - \left( \sqrt{\left( \frac{1}{0.95^2} - 1 \right)} \times AI \right) 0 \right)$$

Where:

AI = Active import (kWh)

RI = Reactive import (kVArh)

RE = Reactive export (kVArh)

- 2.51. Only reactive import and reactive export values occurring at times of active import are used in the calculation.
- 2.52. The square root calculation will be to two decimal places.
- 2.53. This calculation is completed for every half hour and the values summated over the billing period.

#### Generation chargeable reactive power

Generation chargeable kVArh = max 
$$\left( \max(RI,RE) - \left( \sqrt{\left(\frac{1}{0.95^2} - 1\right)} \times AE \right), 0 \right)$$

Where:

AE = Active export (kWh)

RI = Reactive import (kVArh)

RE = Reactive export (kVArh)

- 2.54. Only reactive import and reactive export values occurring at times of active export are used in the calculation.
- 2.55. The square root calculation will be to two decimal places.
- 2.56. This calculation is completed for every half hour and the values summated over the billing period.

#### Incorrectly allocated charges

- 2.57. It is our responsibility to apply the correct charges to each MPAN/MSID. The allocation of charges is based on the voltage of connection, import/export details, metering information and, for some tariffs, the metering location. Where an MPAN/MSID is used for export purposes, the type of generation (intermittent or non-intermittent) also determines the allocation of charges.
- 2.58. We are responsible for deciding the voltage of connection. Generally, this is determined by where the metering is located and where responsibility for the electrical equipment transfers from us to the connected Customer.
- 2.59. The Supplier determines and provides us with the metering information and data. This enables us to allocate charges where there is more than one charge per voltage level. The metering information and data is likely to change over time if, for example, a Supplier changes from a two rate meter to a single rate meter. When we are notified this has happened we will change the allocation of charges accordingly.
- 2.60. If it has been identified that a charge may have been incorrectly allocated due to the metering information and/or data then a request for investigation should be made to the Supplier.
- 2.61. Where it has been identified that a charge may have been incorrectly allocated due to the voltage of connection, import/export details or metering location then a request to investigate the applicable charges should be made to us. Requests from persons other than the Customer or the current Supplier must be accompanied by a Letter of Authority from the Customer; the current Supplier must also acknowledge that they are aware a request has been made. Any request must be supported by an explanation of why it is believed that the current charge should be changed, along with supporting information including, where appropriate, photographs of metering positions or system diagrams. Any request to change the current charge that also includes a request for

backdating must include justification as to why it is considered appropriate to backdate the change.

- 2.62. An administration charge (covering our reasonable costs) may be made if a technical assessment or site visit is required, but we will not apply any charge where we agree to the change request.
- 2.63. Where we agree that the current LLFC/charge should be changed, then we will allocate the appropriate set of charges for the connection. Any adjustment will be applied from the date of the request, back to the date of the incorrect allocation or; up to the maximum period specified by [the Limitation Act (1980) in England and Wales, which covers a six year period from the date of request, and the Prescription and Limitation (Scotland) Act 1973, which covers a five year period from the date of request]; whichever is the shorter.
- 2.64. Any credit or additional charge will be issued to the relevant Supplier(s) who were effective during the period of the change.
- 2.65. Should we reject the request a justification will be provided to the requesting party. We shall not unreasonably withhold or delay any decision on a request to change the charges applied and would expect to confirm our position on the request within three months from the date of request.

#### Generation charges for pre-2005 designated EHV properties

- 2.66. Designated EHV Properties that were connected to the Distribution System under a pre-2005 connection charging policy are eligible for exemption from UoS charges for generation unless one of the following criteria has been met:
  - 25 years have passed since their first energisation/connection date (i.e. Designated EHV Properties with Connection Agreements dated prior to 1st April 2005, and for which 25 years has passed since their first energisation/connection date will receive use of system charges for generation from the next charging year following the expiry of their 25 years exemption, (starting 1st April), or
  - the person responsible for the Designated EHV Property has provided notice to us that they wish to opt in to UoS charges for generation.

If a notice to opt in has been provided there will be no further opportunity to opt out.

2.67. Furthermore, if an exempt Customer makes an alteration to its export requirement then the Customer may be eligible to be charged for the additional capacity required or energy imported or exported. For example, where a generator increases its export capacity the incremental increase in export capacity will attract UoS charges as with other non-exempt generators.

#### Provision of billing data

- 2.68. Where HH metering data is required for UoS charging and this is not provided in accordance with the BSC or the Distribution Connection and Use of System Agreement (DCUSA), such metering data shall be provided to us by the User of the system in respect of each calendar month within five working days of the end of that calendar month.
- 2.69. The metering data shall identify the amount of energy conveyed across the Metering System in each half hour of each day and shall separately identify active and reactive import and export. Metering data provided to us shall be consistent with that received through the metering equipment installed.
- 2.70. Metering data shall be provided in an electronic format specified by us from time to time and, in the absence of such specification, metering data shall be provided in a comma-separated text file in the format of Master Registration Agreement (MRA) data flow D0275<sup>8</sup> (as agreed with us). The data shall be emailed to <u>DUOS.Billing@enwl.co.uk</u>.
- 2.71. We require details of reactive power imported or exported to be provided for all Measurement Class C and E sites. It is also required for CVA sites and Exempt Distribution Network boundaries with difference metering. We reserve the right to levy a charge on Users who fail to provide such reactive data. In order to estimate missing reactive data, a power factor of 0.9 lag will be applied to the active consumption in any half hour.

#### Out of area use of system charges

2.72. We do not operate networks outside our Distribution Services Area.

#### Licensed distribution network operator charges

2.73. Licensed Distribution Network Operator (LDNO) charges are applied to LDNOs who operate Embedded Networks within our Distribution Services Area.

<sup>&</sup>lt;sup>8</sup> MRA Data Transfer Catalogue available from <u>https://dtc.mrasco.com/</u>

- 2.74. The charge structure for LV and HV Designated Properties embedded in networks operated by LDNOs will mirror the structure of the All-the-way Charge and is dependent upon the voltage of connection of each embedded network to the host DNO's network. The same charge elements will apply as those that match the LDNO's end Customer charges. The relevant charge structures are set out in Annex 4.
- 2.75. Where a NHH metered MPAN has an invalid Settlement combination, the 'LDNO HV: Domestic Unrestricted' fixed and unit charges will be applied as default until the invalid combination is corrected. Where there are multiple SSC/TPR combinations, the default 'LDNO HV: Domestic Unrestricted' fixed and unit charges will be applied for each invalid SSC/TPR combination.
- 2.76. The charge structure for Designated EHV Properties embedded in networks operated by LDNOs will be calculated individually using the EDCM. The relevant charge structures are set out in Annex 2.
- 2.77. For Nested Networks the relevant charging principles set out in DCUSA Schedule 21<sup>9</sup> will apply.

#### Licence exempt distribution networks

- 2.78. The Electricity and Gas (Internal Market) Regulations 2011<sup>10</sup> introduced new obligations on owners of licence exempt distribution networks (sometimes called private networks) including a duty to facilitate access to electricity and gas suppliers for Customers within those networks.
- 2.79. When Customers (both domestic and commercial) are located within a licence exempt distribution network and require the ability to choose their own Supplier this is called 'third party access'. These embedded Customers will require an MPAN so that they can have their electricity supplied by a Supplier of their choice.
- 2.80. Licence exempt distribution networks owners can provide third party access using either full settlement metering or the difference metering approach.

<sup>&</sup>lt;sup>9</sup> The Distribution and Connection Use of System Agreement (DCUSA) available from <u>http://www.dcusa.co.uk/SitePages/Documents/DCUSA-Document.aspx</u>

<sup>&</sup>lt;sup>10</sup> The Electricity and Gas (Internal Market) Regulations 2011 available from <u>http://www.legislation.gov.uk/uksi/2011/2704/contents/made</u>

#### Full settlement metering

- 2.81. This is where a licence exempt distribution network is set up so that each embedded installation has an MPAN and Metering System and therefore all Customers purchase electricity from their chosen Supplier. In this case there are no Settlement Metering Systems at the boundary between the licensed Distribution System and the exempt distribution network.
- 2.82. In this approach our UoS charges will be applied to each MPAN.

#### Difference metering

2.83. This is where one or more, but not all, Customers on a licence exempt distribution network choose their own Supplier for electricity supply to their premises. Under this approach the Customers requiring third party access on the exempt distribution network will have their own MPAN and must have a HH Metering System.

#### Net settlement

- 2.84. Where one of our MPANs ([provide details of MPAN prefix relevant to DNO's licence]) is embedded within a licence exempt distribution network connected to one of our Distribution Systems, and difference metering is in place for Settlement purposes, and we do <u>not</u> receive gross measurement data for the boundary MPAN, we will charge the boundary MPAN Supplier based on the net measurement for use of our Distribution System. Charges will also be levied directly to the Supplier of the embedded MPAN(s) connected within the licence exempt distribution network based on the actual data received.
- 2.85. The charges applicable for the embedded MPANs are unit charges only. These will be the same values as those at the voltage of connection to the licence exempt distribution network and are shown in Annex n. The fixed charge and capacity charge, at the agreed MIC/MEC of the boundary MPAN, will be charged to the boundary MPAN Supplier.

#### 3. Schedule of charges for use of the distribution system

- 3.1. Tables listing the charges for use of our Distribution System are published in the annexes to this document.
- 3.2. These charges are also listed in a spreadsheet which is published with this statement and can be downloaded from <a href="http://www.enwl.co.uk/our-services/use-of-system-charges">http://www.enwl.co.uk/our-services/use-of-system-charges</a>.
- 3.3. Annex 1 contains charges applied to LV and HV Designated Properties.
- 3.4. Annex 2 contains the charges applied to our Designated EHV Properties and charges applied to LDNOs for Designated EHV Properties connected within their embedded Distribution System.
- 3.5. Annex 3 contains details of any preserved and additional charges that are valid at this time. Preserved charges are mapped to an appropriate charge and are closed to new Customers.
- 3.6. Annex 4 contains the charges applied to LDNOs in respect of LV and HV Designated Properties connected in their embedded Distribution System.

#### 4. Schedule of line loss factors

#### Role of line loss factors in the supply of electricity

- 4.1. Electricity entering or exiting our Distribution System is adjusted to take account of energy that is lost<sup>11</sup> as it is distributed through the network. This adjustment does not affect distribution charges but is used in energy settlement to take metered consumption to a notional grid supply point so that Suppliers' purchases take account of the energy lost on the Distribution System.
- 4.2. We are responsible for calculating the Line Loss Factors<sup>12</sup> (LLFs) and providing these to Elexon. Elexon is the company that manages the BSC. This code covers the governance and rules for the balancing and settlement arrangements.
- 4.3. LLFs are used to adjust the Metering System volumes to take account of losses on the Distribution System.

#### Calculation of line loss factors

- 4.4. LLFs are calculated in accordance with BSC procedure 128. BSCP128 sets out the procedure and principles with which our LLF methodology must comply. It also defines the procedure and timetable by which LLFs are reviewed and submitted.
- 4.5. LLFs are calculated for a set number of time periods during the year using either a generic or site-specific method. The generic method is used for sites connected at LV or HV and the site-specific method is used for sites connected at EHV or where a request for site-specific LLFs has been agreed. Generic LLFs will be applied as a default to all new EHV sites until sufficient data is available for a site-specific calculation.
- 4.6. The definition of EHV used for LLF purposes differs from the definition used for defining Designated EHV Properties in the EDCM. The definition used for LLF purposes can be found in our LLF methodology.

<sup>&</sup>lt;sup>11</sup> Energy can be lost for technical and non-technical reasons and losses normally occur by heat dissipation through power flowing in conductors and transformers. Losses can also reduce if a customer's action reduces power flowing in the distribution network. This might happen when a customer generates electricity and the produced energy is consumed locally.

<sup>&</sup>lt;sup>12</sup> Also referred to as Loss Adjustment Factors.

4.7. The Elexon website <u>http://www.elexon.co.uk/reference/technical-operations/losses/</u> contains more information on LLFs. This page also has links to BSCP128 and to our LLF methodology.

#### Publication of line loss factors

- 4.8. The LLFs used in Settlement are published on the Elexon portal website, <u>www.elexonportal.co.uk</u>. The website contains the LLFs in standard industry data formats and in a summary form. A user guide with details on registering and using the portal is also available.
- 4.9. The BSCP128 sets out the timetable by which LLFs are submitted and audited. The submission and audit occurs between September and December in the year prior to the LLFs becoming effective. Only after the completion of the audit at the end of December and BSC approval are the final LLFs published.
- 4.10. Illustrative LLFs based on the latest submitted LLFs are provided in Annex 5 of this statement. These illustrative LLFs are provided with reference to the metered voltage or associated LLFC for generic LLFs and by reference to the LLFCs for site-specific LLFs. Each LLF is applicable to a defined time period.
- 4.11. As this charging statement is published a complete year before the LLFs have been published it is important to note that the LLFs provided in this statement are for illustration only and may be revised during the BSCP128 process.
- 4.12. When using the tables in Annex 5, reference should be made to the LLFC allocated to the MPAN to find the appropriate values.

## 5. Notes for Designated EHV Properties

#### EDCM LRIC nodal costs

- 5.1. A table is provided in the accompanying spreadsheet which shows the underlying LRIC nodal costs used to calculate the current EDCM charges. This spreadsheet is available to download from our website: <u>http://www.enwl.co.uk/our-services/use-of-system-charges</u>.
- 5.2. These are illustrative of the modelled costs at the time that this statement was published. A new connection will result in changes to current network utilisations, which will then form the basis of future prices. The charge determined in this statement will not necessarily be the charge in subsequent years because of the interaction between new and existing network connections and any other changes made to our Distribution System which may affect charges.

#### Charges for new Designated EHV Properties

- 5.3. Charges for any new Designated EHV Properties calculated after publication of the current statement will be published on our website in an addendum to that statement as and when necessary. The addendum will include charge information of the type found in Annex 2, and LLFs as found in Annex 5.
- 5.4. The form of the addendum is detailed in Annex 6 to this statement.
- 5.5. The addendum will also be sent to all relevant DCUSA parties (i.e. the registered Supplier) and where requested the Customer.
- 5.6. The new Designated EHV Properties' charges will be added to Annex 2 in the next full statement released.

#### Charges for amended Designated EHV Properties

5.7. Where an existing Designated EHV Property is modified and energised in the charging year, we may revise the EDCM charges for the modified Designated EHV Property. If revised charges are appropriate, an addendum will be sent to all relevant parties and published as a revised 'Schedule of Charges and Other Tables' spreadsheet on our website. The modified Designated EHV Property charges will be added to Annex 2 in the next full statement released.

#### Demand-side management

5.8. New or existing Designated EHV Property Customers may wish to offer part of their MIC to be interruptible by us (for active network management purposes

other than normal planned or unplanned outages) in order to benefit from any reduced UoS charges calculated using the EDCM.

- 5.9. Several options exist in which we may agree for some or the entire MIC to be interruptible. Under the EDCM the applicable demand capacity costs would be based on the MIC minus the capacity subject to interruption. Further information is available on our website at: <u>https://www.enwl.co.uk/about-us/regulatory-information/use-of-system-charges/demand-side-management/</u>. This provides more information on the type of arrangement that might be put in place should you request to participate in DSM arrangements.
- 5.10. If you are proactively interested in voluntarily but revocably offering to make some or all of your existing connection's MIC interruptible you should in the first instance contact our Demand Side Response Strategy and Delivery Manager at <u>FutureNetworks@enwl.co.uk</u>.

#### 6. Electricity distribution rebates

6.1. We have neither given nor announced any DUoS rebates to Users in the 12 months preceding the date of publication of this version of the statement.

### 7. Accounting and administration services

- 7.1. We reserve the right to impose payment default remedies. The remedies are as set out in DCUSA where applicable or else as detailed in the following paragraph.
- 7.2. If any invoices that are not subject to a valid dispute remain unpaid on the due date, late payment interest (calculated at base rate plus 8%) and administration charges may be imposed.
- 7.3. Our administration charges are detailed in the following table. These charges are set at a level which is in line with the Late Payment of Commercial Debts Act;

Size of Unpaid Debt	Late Payment Fee
Up to £999.99	£40.00
£1,000 to £9,999.99	£70.00
£10,000 or more	£100.00

# 8. Charges for electrical plant provided ancillary to the grant of use of system

8.1. We do not have a schedule of the charges that may be made (i) for providing and installing any electrical plant at entry points or exit points, where such provision and installation are ancillary to the grant of UoS, and (ii) for maintaining such plant.

## Appendix 1 - Glossary

1.1. The following definitions, which can extend to grammatical variations and cognate expressions, are included to aid understanding:

Term	Definition
All-the-way Charge	A charge that is applicable to an end user rather than an LDNO. An end user in this context is a Supplier/User who has a registered MPAN or MSID and is using the Distribution System to transport energy on behalf of a Customer.
Balancing and Settlement Code (BSC)	The BSC contains the governance arrangements for electricity balancing and settlement in Great Britain. An overview document is available from <u>www.elexon.co.uk/ELEXON</u> <u>Documents/trading_arrangements.pdf</u> .
Common Distribution Charging Methodology (CDCM)	The CDCM used for calculating charges to Designated Properties as required by standard licence condition 13A of the electricity distribution licence.
Connection Agreement	An agreement between an LDNO and a Customer which provides that that Customer has the right for its connected installation to be and remain directly or indirectly connected to that LDNO's Distribution System
Central Volume Allocation (CVA)	As defined in the BSC.
Customer	A person to whom a User proposes to supply, or for the time being supplies, electricity through an exit point, or from who, a User or any relevant exempt supplier, is entitled to recover charges, compensation or an account of profits in respect of electricity supplied through an exit point;
Customer	Or
	A person from whom a User purchases, or proposes to purchase, electricity, at an entry point (who may from time to time be supplied with electricity as a Customer of that User (or another electricity supplier) through an exit point).
Designated EHV Properties	As defined in standard condition 13B of the electricity distribution licence.
Designated Properties	As defined in standard condition 13A of the electricity distribution licence.

Term	Defin	Definition		
	These are unique IDs that can be used, with reference to the MPAN, to identify your LDNO. The charges for other network operators can be found on their website.			
	ID	Distribution Service Area	Company	
	10	East of England	UK Power Networks	
	11	East Midlands	Western Power Distribution	
	12	London	UK Power Networks	
	13	Merseyside and North Wales	Scottish Power	
	14	Midlands	Western Power Distribution	
	15	Northern	Northern Powergrid	
	16	North Western	Electricity North West	
	17	Scottish Hydro Electric (and embedded networks in other areas)	Scottish Hydro Electric Power Distribution plc	
	18	South Scotland	Scottish Power	
	19	South East England	UK Power Networks	
Distributor IDs	20	Southern Electric (and embedded networks in other areas)	Southern Electric Power Distribution plc	
	21	South Wales	Western Power Distribution	
	22	South Western	Western Power Distribution	
	23	Yorkshire	Northern Powergrid	
	24	All	Independent Power Networks	
	25	All	ESP Electricity	
	26	All	Energetics Electricity Ltd	
	27	All	The Electricity Network Company Ltd	
	29	All	Harlaxton Energy Networks	
	30	All	Peel Electricity Networks Ltd	
	31	All	UK Power Distribution Ltd	
Distribution Connection and Use of System Agreement (DCUSA)	electr Trans	The DCUSA is a multi-party contract between the licensed electricity distributors, suppliers, generators and Offshore Transmission Owners of Great Britain. It is a requirement that all licensed electricity distributors and		

Term	Definition
Distribution Network Operator (DNO)	An electricity distributor that operates one of the 14 distribution services areas and in whose electricity distribution licence the requirements of Section B of the standard conditions of that licence have effect.
Distribution Services Area	The area specified by the Gas and Electricity Markets Authority within which each DNO must provide specified distribution services.
Distribution System	<ul> <li>The system consisting (wholly or mainly) of electric lines owned or operated by an authorised distributor that is used for the distribution of electricity from: <ul> <li>Grid Supply Points or generation sets or other entry points</li> </ul> </li> <li>to the points of delivery to: <ul> <li>Customers or Users or any transmission licensee in its capacity as operator of that licensee's transmission system or the Great Britain (GB) transmission system and includes any remote transmission assets (owned by a transmission licensee within England and Wales)</li> </ul> </li> <li>that are operated by that authorised distributor and any electrical plant, electricity meters, and metering equipment owned or operated by it in connection with the distribution of electricity, but does not include any part of the GB transmission system.</li> </ul>
EHV Distribution Charging Methodology (EDCM)	The EDCM used for calculating charges to Designated EHV Properties as required by standard licence condition 13B of the Electricity Distribution Licence.
Electricity Distribution Licence	The Electricity Distribution Licence granted or treated as granted pursuant to section 6(1) of the Electricity Act 1989.
Electricity Distributor	Any person who is authorised by an Electricity Distribution Licence to distribute electricity.
Embedded LDNO	This refers to an LDNO operating a Distribution System which is embedded within another Distribution System.
Embedded Network	An electricity Distribution System operated by an LDNO and embedded within another Distribution System.
Engineering Recommendation P2/6	A document of the Energy Networks Association, which defines planning standards for security of supply and is referred to in Standard Licence Condition 24 of our Electricity Distribution Licence.
Entry Point	A boundary point at which electricity is exported onto a Distribution System from a connected installation or from another Distribution System, not forming part of the total system (boundary point and total system having the meaning given to those terms in the BSC).

Term	Definition
Exit Point	A point of connection at which a supply of electricity may flow from the Distribution System to the Customer's installation or User's installation or the Distribution System of another person.
Extra High Voltage (EHV)	Nominal voltages of 22kV and above.
Gas and Electricity Markets Authority (GEMA)	As established by the Utilities Act 2000.
Grid Supply Point (GSP)	A metered connection between the National Grid Electricity Transmission system and the licensee's distribution system at which electricity flows to or from the Distribution System.
GSP group	A distinct electrical system that is supplied from one or more GSPs for which total supply into the GSP group can be determined for each half hour.
High Voltage (HV)	Nominal voltages of at least 1kV and less than 22kV.
Intermittent Generation	Defined in DCUSA Schedule 16 as a generation plant where the energy source of the prime mover can not be made available on demand, in accordance to the definitions in Engineering Recommendation P2/6. These include wind, tidal, wave, photovoltaic and small hydro.
Invalid Settlement Combination	A Settlement combination that is not recognised as a valid combination in market domain data - see <u>https://www.elexonportal.co.uk/MDDVIEWER</u> .
kVA	Kilovolt ampere.
kVArh	Kilovolt ampere reactive hour.
kW	Kilowatt.
kWh	Kilowatt hour (equivalent to one "unit" of electricity).
Licensed Distribution Network Operator (LDNO)	The holder of a licence in respect of electricity distribution activities in Great Britain.
Line Loss Factor (LLF)	The factor that is used in Settlement to adjust the metering system volumes to take account of losses on the distribution system.
Line Loss Factor Class (LLFC)	An identifier assigned to an SVA metering system which is used to assign the LLF and use of system charges.
Load Factor	$= \frac{annual\ consumption\ (kWh)}{maximum\ demand\ (kW) \times hours\ in\ year}$
Low Voltage (LV)	Nominal voltages below 1kV.

Term	Definition	
Market Domain Data (MDD)	MDD is a central repository of reference data available to all Users involved in Settlement. It is essential to the operation of SVA trading arrangements.	
Maximum Export Capacity (MEC)	The MEC of apparent power expressed in kVA that has been agreed can flow through the entry point to the Distribution System from the Customer's installation as specified in the connection agreement.	
Maximum Import Capacity (MIC)	The MIC of apparent power expressed in kVA that has been agreed can flow through the exit point from the Distribution System to the Customer's installation as specified in the connection agreement.	
Measurement Class	<ul> <li>A classification of metering systems used in the BSC which indicates how consumption is measured, i.e.:</li> <li>Measurement class A – non-half hourly metering equipment;</li> <li>Measurement class B – non-half hourly unmetered supplies;</li> <li>Measurement class C – half hourly metering equipment at or above 100kW premises;</li> <li>Measurement class D – half hourly unmetered supplies;</li> <li>Measurement class E – half hourly metering equipment below 100kW premises with CT;</li> <li>Measurement class F – half hourly metering equipment at below 100kW premises with CT or whole current, and at domestic premises; and</li> <li>Measurement class G – half hourly metering equipment at below 100kW premises with whole current and not at domestic premises.</li> </ul>	
Meter Timeswitch Code (MTC)	MTCs are three digit codes allowing suppliers to identify the metering installed in Customers' premises. They indicate whether the meter is single or multi-rate, pre-payment or credit, or whether it is 'related' to another meter. Further information can be found in MDD.	
Metering Point	The point at which electricity that is exported to or imported from the licensee's Distribution System is measured, is deemed to be measured, or is intended to be measured and which is registered pursuant to the provisions of the MRA. For the purposes of this statement, GSPs are not 'metering points'.	
Metering Point Administration Number (MPAN)	A number relating to a Metering Point under the MRA.	
Metering System	Particular commissioned metering equipment installed for the purposes of measuring the quantities of exports and/or imports at the exit point or entry point.	

Term	Definition
Metering System Identifier (MSID)	MSID is a term used throughout the BSC and its subsidiary documents and has the same meaning as MPAN as used under the MRA.
Master Registration Agreement (MRA)	The MRA is an Agreement that sets out terms for the provision of Metering Point Administration Services (MPAS) Registrations, and procedures in relation to the Change of Supplier to any premises/metering point.
Nested Networks	This refers to a situation where there is more than one level of Embedded Network and therefore nested Distribution Systems between LDNOs (e.g. host DNO→primary nested DNO→ secondary nested DNO→customer).
Non-Intermittent Generation	Defined in DCUSA Schedule 16 as a generation plant where the energy source of the prime mover can be made available on demand, in accordance to the definitions in Engineering Recommendation P2/6. The generator can choose when to operate, and bring more benefits to the network if it runs at times of high load. These include combined cycle gas turbine (CCGT), gas generators, landfill, sewage, biomass, biogas, energy crop, waste incineration and combined heat and power (CHP).
Ofgem	Office of Gas and Electricity Markets – Ofgem is governed by GEMA and is responsible for the regulation of the distribution companies.
Profile Class (PC)	A categorisation applied to NHH MPANs and used in settlement to group customers with similar consumption patterns to enable the calculation of consumption profiles.
Settlement	The determination and settlement of amounts payable in respect of charges (including reconciling charges) in accordance with the BSC.
Settlement Class (SC)	The combination of Profile Class, Line Loss Factor Class, Time Pattern Regime and Standard Settlement Configuration, by Supplier within a GSP group and used for Settlement.
Standard Settlement Configuration (SSC)	A standard metering configuration relating to a specific combination of Time Pattern Regimes.
Supercustomer	The method of billing Users for use of system on an aggregated basis, grouping together consumption and standing charges for all similar NHH metered Customers or aggregated HH metered Customers.
Supercustomer DUoS Report	A report of profiled data by Settlement Class providing counts of MPANs and units consumed.
Supplier	An organisation with a supply licence responsible for electricity supplied to and/or exported from a metering point.

Term	Definition
Supplier Volume Allocation (SVA)	As defined in the BSC.
Time Pattern Regime (TPR)	The pattern of switching behaviour through time that one or more meter registers follow.
Unmetered Supplies	Exit points deemed to be suitable as unmetered supplies as permitted in the Electricity (Unmetered Supply) Regulations 2001 and where operated in accordance with BSC procedure 520 <sup>13</sup> .
Use of System Charges	Charges which are applicable to those parties which use the Distribution System.
User	Someone that has a use of system agreement with the DNO e.g. a supplier, generator or other LDNO.

<sup>&</sup>lt;sup>13</sup> Balancing and Settlement Code Procedures are available from <u>http://www.elexon.co.uk/pages/bscps.aspx</u>

#### Appendix 2 - Guidance notes<sup>14</sup>

#### Background

- 1.1. The electricity bill from your Supplier contains an element of charge to cover electricity distribution costs. This distribution charge covers the cost of operating and maintaining a safe and reliable Distribution System that forms the 'wires' that transport electricity between the national transmission system and end users such as homes and businesses. Our Distribution System includes overhead lines, underground cables, as well as substations and transformers.
- 1.2. In most cases, your Supplier is invoiced for the distribution charge and this is normally part of your total bill. In some cases, for example business users, the Supplier may pass through the distribution charge as an identifiable line item on the electricity bill.
- 1.3. Where electricity is generated at a property your Supplier may receive a credit for energy that is exported on to the Distribution System. These credits are intended to reflect that the exported generation may reduce the need for traditional demand led reinforcement of the Distribution System.
- 1.4. Understanding your distribution charges could help you reduce your costs and increase your credits. This is achieved by understanding the components of the charge to help you identify whether there may be opportunities to change the way you use the Distribution System.

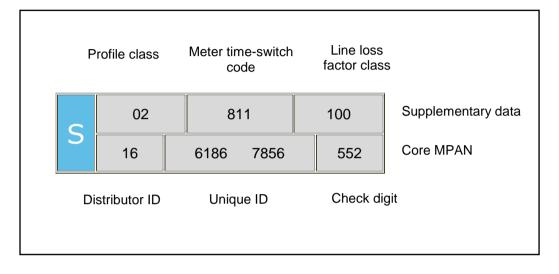
#### Meter point administration

- 1.5. We are responsible for managing the electricity supply points that are connected to our Distribution System. Typically, every supply point is identified by a Meter Point Administration Number (MPAN). A few supply points may have more than one MPAN depending on the metering configuration (e.g. a school which may have an MPAN for the main supply and an MPAN for catering).
- 1.6. The full MPAN is a 21 digit number, preceded by an 'S'. The MPAN applicable to a supply point is found on the electricity bill from your Supplier. This number enables you to establish who your electricity distributor is, details of the characteristics of the supply and importantly the distribution charges that are applicable to your premises.

<sup>&</sup>lt;sup>14</sup> These guidance notes are provided for additional information and do not form part of the application of charges.

1.7. The 21-digit number is normally presented in two sections as shown in the following diagram. The top section is supplementary data which gives information about the characteristics of supply, while the bottom 'core' is the unique identifier.

Full MPAN diagram



- 1.8. Generally, you will only need to know the Distributor ID and line loss factor class to identify the distribution charges for your premises. However, there are some premises where charges are specific to that site. In these instances, the charges are identified by the core MPAN. The Distributor ID for Electricity North West is 16. Other Distributor IDs can be referenced in the glossary.
- 1.9. Additionally it can be useful to understand the profile class provided in the supplementary data. The profile class will be a number between 00 and 08. The following list provides details of the allocation of profile classes to types of customers:
  - '01' Domestic customers with unrestricted supply
  - '02' Domestic customers with restricted load, for example off-peak heating
  - '03' Non-domestic customers with unrestricted supply
  - '04' Non-domestic customers with restricted load, for example off-peak heating
  - '05' Non-domestic maximum demand customers with a Load Factor of less than 20%
  - '06' Non-domestic maximum demand customers with a Load Factor between 20% and 30%

- '07' Non-domestic maximum demand customers with a Load Factor between 30% and 40%
- '08' Non-domestic maximum demand customers with a Load Factor over 40% or non-half hourly metered generation customers
- '00' Half-hourly metered demand and generation customers
- 1.10. Unmetered Supplies will be allocated to profile class 01, 08 and 00 depending on the type of load or the measurement method of the load.
- 1.11. The allocation of the profile class will affect your charges. If you feel that you have been allocated the wrong profile class, please contact your Supplier as they are responsible for this.

#### Your charges

- 1.12. All distribution charges that relate to our Distributor ID 16 are provided in this statement.
- 1.13. You can identify your charges by referencing your line loss factor class, from Annex 1. If the MPAN is for a Designated EHV Property, then the charges will be found in Annex 2. In a few instances, the charges may be contained in Annex 3. When identifying charges in Annex 2, please note that some line loss factor classes have more than one charge. In this instance you will need to select the correct charge by cross referencing with the core MPAN provided in the table.
- 1.14. Once you have identified which charge structure applies to your MPAN then you will be able to calculate an estimate of your distribution charge using the calculator provided in the spreadsheet 'Schedule of charges and other tables' found in the sheet called 'Charge Calculator'. This spreadsheet can be downloaded from <a href="http://www.enwl.co.uk/our-services/use-of-system-charges">http://www.enwl.co.uk/our-services/use-of-system-charges</a>.

#### **Reducing your charges**

1.15. The most effective way to reduce your energy charges is to reduce your consumption by switching off or using more energy efficient appliances. However, there are also other potential opportunities to reduce your distribution charges; for example, it may be beneficial to shift demand or generation to a better time period. Demand use is likely to be cheaper outside peak periods and generation credits more beneficial, although the ability to directly benefit will be linked to the structure of your supply charges.

1.16. The calculator mentioned above provides the opportunity to establish a forecast of the change in distribution charges that could be achieved if you are able to change any of the consumption related inputs.

#### Reactive power and reactive power charges

- 1.17. Reactive power is a separately charged component of connections that are half hourly metered. Reactive power charges are generally avoidable if 'best practice' design of the properties' electrical installation has been provided in order to maintain a power factor between 0.95 and unity at the Metering Point.
- 1.18. Reactive Power (kVArh) is the difference between working power (active power measured in kW) and total power consumed (apparent power measured in kVA). Essentially it is a measure of how efficiently electrical power is transported through an electrical installation or a Distribution System.
- 1.19. Power flowing with a power factor of unity results in the most efficient loading of the Distribution System. Power flowing with a power factor of less than 0.95 results in much higher losses in the Distribution System, a need to potentially provide higher capacity electrical equipment and consequently a higher bill for you the consumer. A comparatively small improvement in power factor can bring about a significant reduction in losses since losses are proportional to the square of the current.
- 1.20. Different types of electrical equipment require some 'reactive power' in addition to 'active power' in order to work effectively. Electric motors, transformers and fluorescent lighting, for example, may produce poor power factors due to the nature of their inductive load. However, if good design practice is applied then the poor power factor of appliances can be corrected as near as possible to source. Alternatively, poor power factor can be corrected centrally near to the meter.
- 1.21. There are many advantages that can be achieved by correcting poor power factor. These include: reduced energy bills through lower reactive charges, lower capacity charges and reduced power consumption and reduced voltage drop in long cable runs.

### Site-specific EDCM charges

1.22. A site classified as a Designated EHV Property is subject to a locational based charging methodology (referred to as EDCM) for higher voltage network users. Distributors use two approved approaches: Long Run Incremental Cost (LRIC) and Forward Cost Pricing (FCP) and we use the LRIC. The EDCM will apply to Customers connected at Extra High Voltage or connected at High Voltage and metered at a high voltage substation.

- 1.23. EDCM charges and credits are site-specific, reflecting the degree to which the local and higher voltage networks have the capacity to serve more demand or generation without the need to upgrade the electricity infrastructure. The charges also reflect the networks specifically used to deliver the electricity to the site as well as the usage at the site. Generators with non-intermittent output and deemed to be providing beneficial support to our networks may qualify to receive credit.
- 1.24. The charges under the EDCM comprise of the following individual components:

a) **Fixed charge** - This charge recovers operational costs associated with those connection assets that are provided for the 'sole' use of the customer. The value of these assets is used as a basis to derive the charge.

b) **Capacity charge (pence/kVA/day)** - This charge comprises the relevant LRIC component, the National Grid Electricity Transmission cost and other regulated costs.

Capacity charges are levied on the MIC, MEC, and any exceeded capacity. You may wish to review your MIC or MEC periodically to ensure it remains appropriate for your needs as you may be paying for more capacity than you require. If you wish to make changes contact us via the details in paragraph 1.12

The LRIC cost is locational and reflects our assessment of future network reinforcement necessary at the voltage of connection (local) and beyond at all higher voltages (remote) relevant to the customer's connection. This results in the allocation of higher costs in more capacity congested parts of the network reflecting the greater likelihood of future reinforcement in these areas, and the allocation of lower costs in less congested parts of the network. The local LRIC cost is included in the capacity charge.

Our regulated costs include direct and indirect operational costs and a residual amount to ensure recovery of our regulated allowed revenue. The capacity charge recovers these costs using the customer usage profile and the relevant assets being used to transport electricity between the source substation and customer's Metering Point.

c) **Super-red unit charge (pence/kWh**) - This charge recovers the remote LRIC component. The charge is positive for import and negative for export which means you can either reduce your charges by minimising consumption or increasing export at those times. The charge is applied to consumption during the Super-red time period as detailed in Annex 2.

- 1.25. Future charge rates may be affected by consumption during the Super-red period, therefore reducing consumption in the Super-red time period may be beneficial.
- 1.26. **Reactive Power** -The EDCM does not include a separate charge component for any reactive power flows (kVAr) for either demand or generation. However, the EDCM charges do reflect the effect on the network of the customer's power factor, for example unit charges can increase if your site power factor is poor (lower than 0.95). Improving your site's power factor will also reduce the maximum demand (kVA) for the same power consumed in kW thus providing scope to reduce your agreed capacity requirements.

## Annex 1 - Schedule of charges for use of the distribution system by LV and HV Designated Properties

Electricity North West - Effective from 1 April 2019 - Final wi												
Time Bands for Ha	If Hourly Mete	red Properties										
Time periods	Red Time Band	Amber Time Band	Green Time Band									
Monday to Friday (Including Bank Holidays) All Year	16:00 to 19:00	09:00 to 16:00 19:00 to 20:30	00.00 - 09.00 20.30 - 24.00									
Saturday and Sunday All Year		16:00 to 19:00	00.00 - 16.00 19.00 - 24.00									
Notes	All the above times a	are in UK Clock time										

ith LLFs,	amended for SoLR claim LV a	and HV charge	S	
	Time Bands for H	alf Hourly Unn	netered Prope	erties
		Black Time Band	Yellow Time Band	Green Time Band
	Monday to Friday (Including Bank Holidays) March to October Inclusive		09.00 - 20.30	00.00 - 09.00 20.30 - 24.00
	Monday to Friday (Including Bank Holidays) November to February Inclusive	16:00 to 19:00	09:00 - 16.00 19.00 - 20.30	00.00 - 09.00 20.30 - 24.00
	Saturday and Sunday All year		16:00 to 19:00	00.00 - 16.00 19.00 - 24.00
	Notes	All the above times a	re in UK Clock time	

\* Domestic Unrestricted, Domestic Two Rate and LV Network Domestic Fixed Charges have been increased since the original publication to recover an amount equal to a Supplier of Last Resort Payment Claim.

Tariff name	Open LLFCs	PCs	Unit charge 1 (NHH) or red/black charge (HH) p/kWh	Unit charge 2 (NHH) or amber/yellow charge (HH) p/kWh	Green charge(HH) p/kWh	Fixed charge p/MPAN/day	Capacity charge p/kVA/day	Exceeded capacity charge p/kVA/day	Reactive power charge p/kVArh	Closed LLFCs
Domestic Unrestricted*	011, 041, 441, 511	1	2.390			3.61				
Domestic Two Rate*	031, 051, 061, 451, 531	2	2.794	0.775		3.61				
Domestic Off Peak (related MPAN)	081, 581	2	0.822							
Small Non Domestic Unrestricted	131, 191, 631	3	2.252			3.53				
Small Non Domestic Two Rate	161, 171, 661	4	2.356	0.735		3.53				
Small Non Domestic Off Peak (related MPAN)	091, 591	4	0.758							
LV Medium Non-Domestic	241, 431, 481, 751	5-8	2.197	0.712		18.09				
LV Sub Medium Non-Domestic	242, 432, 482, 752	5-8	3.957	0.858		131.80				
HV Medium Non-Domestic	483, 753	5-8	3.012	0.767		1193.82				
LV Network Domestic*	821, 851	0	10.371	2.081	0.754	3.61				
LV Network Non-Domestic Non-CT	831, 861	0	9.526	1.951	0.738	3.53				
LV HH Metered	801, 841	0	7.182	1.534	0.691	14.05	3.26	5.06	0.148	
LV Sub HH Metered	802, 842	0	5.780	1.284	0.662	45.11	3.25	5.85	0.111	
HV HH Metered	803, 843	0	4.244	1.018	0.632	99.18	2.93	5.75	0.074	
NHH UMS category A	761	8	3.539							
NHH UMS category B	771	1	3.752							
NHH UMS category C	781	1	4.952							
NHH UMS category D	791	1	3.462							
LV UMS (Pseudo HH Metered)	811	0	26.830	3.515	2.459					
LV Generation NHH or Aggregate HH	961	8&0	-0.977			0.00				
LV Sub Generation NHH	962	8	-0.781			0.00				
LV Generation Intermittent	971	0	-0.977			0.00			0.128	
LV Generation Intermittent no RP charge		0	-0.977			0.00				
LV Generation Non-Intermittent	981	0	-6.721	-1.033	-0.123	0.00			0.128	
LV Generation Non-Intermittent no RP charge		0	-6.721	-1.033	-0.123	0.00				
LV Sub Generation Intermittent	972	0	-0.781			0.00			0.107	
LV Sub Generation Intermittent no RP charge		0	-0.781			0.00				
LV Sub Generation Non-Intermittent	982	0	-5.464	-0.803	-0.097	0.00			0.107	
LV Sub Generation Non-Intermittent no RP charge		0	-5.464	-0.803	-0.097	0.00				
HV Generation Intermittent	973	0	-0.565			6.68			0.083	
HV Generation Intermittent no RP charge		0	-0.565			6.68				
HV Generation Non-Intermittent	983	0	-4.094	-0.542	-0.068	6.68			0.083	
HV Generation Non-Intermittent no RP charge		0	-4.094	-0.542	-0.068	6.68				

# Annex 2 - Schedule of charges for use of the distribution system by Designated EHV Properties (including LDNOs with Designated EHV Properties/end-users)

Time Periods for Desi	gnated EHV Properties
Time periods	Super Red Time Band
Monday to Friday (Including Bank Holidays) November to February Inclusive	16:00 - 19:00
Notes	All the above times are in UK Clock time

Import Unique Identifier	LLFC	Import MPANs/MSIDs	Export Unique Identifier	LLFC	Export MPANs/MSIDs	Name	Import Super Red unit charge (p/kWh)	Import fixed charge (p/day)	Import capacity charge (p/kVA/day)	Import exceeded capacity charge (p/kVA/day)	Export Super Red unit charge (p/kWh)	Export fixed charge (p/day)	Export capacity charge (p/kVA/day)	Export exceeded capacity charge (p/kVA/day)
Import Tariff 1	610	1600000132063	Export Tariff 1	-		Site 1	0.004	14382.67	4.37	4.37				
Import Tariff 2*	500	1600000137967, 1600000137976, 1620000772484, 1620000772484	Export Tariff 2	-		Site 2	0.265	1221.13	5.37	5.37				
Import Tariff 3	650	1600000139069	Export Tariff 3	-		Site 3	0.178	814.09	3.21	3.21				
Import Tariff 4	660	1600000138836	Export Tariff 4	-		Site 4	0.146	2838.39	7.01	7.01				
Import Tariff 5	640	1600000138766	Export Tariff 5	-		Site 5	1.166	2278.28	13.29	13.29				
Import Tariff 6	700	1600000138845	Export Tariff 6	-		Site 6	0.402	3951.54	2.36	2.36				
Import Tariff 7	900	1620000595780, 1620000595805	Export Tariff 7	-		Site 7	1.571	814.09	7.65	7.65				
Import Tariff 8	670	1600000176734, 1600000176743	Export Tariff 8	217	1640000519728	Site 8	0.275	1527.28	8.84	8.84		438.26	0.05	0.05
Import Tariff 9	320	1630000239738, 1630000239747	Export Tariff 9	-		Site 9		21509.19	2.17	2.17				

ELECTRICITY NORTH WEST LIMITED

PAGE **41** OF **72** 06/01/2020 V1.3

Import Unique Identifier	LLFC	Import MPANs/MSIDs	Export Unique Identifier	LLFC	Export MPANs/MSIDs	Name	Import Super Red unit charge (p/kWh)	Import fixed charge (p/day)	Import capacity charge (p/kVA/day)	Import exceeded capacity charge (p/kVA/day)	Export Super Red unit charge (p/kWh)	Export fixed charge (p/day)	Export capacity charge (p/kVA/day)	Export exceeded capacity charge (p/kVA/day)
Import Tariff 10	850	1600000138650, 1620000847420	Export Tariff 10	-		Site 10	0.614	814.09	9.25	9.25				
Import Tariff 11	450	1620001195216, 1620001198068	Export Tariff 11	-		Site 11	4.498	6561.01	8.09	8.09				
Import Tariff 12	460	1620001102912, 1620001102921	Export Tariff 12	470	1620001102930, 1620001102940	Site 12		636.69	1.00	1.00				
Import Tariff 13	680	1600000135019, 1620000386808	Export Tariff 13	690	1620000193245	Site 13		202.36	2.00	2.00	-0.345	409.78	0.05	0.05
Import Tariff 14	520	1620000398404	Export Tariff 14	730	1620000366670, 1630000403060	Site 14	0.413	1531.65	3.79	3.79				
Import Tariff 15	510	1620000145890, 1620000398399	Export Tariff 15	720	1620000366661, 1630000408148, 1630000408166	Site 15		2821.46	3.60	3.60				
Import Tariff 16	530	1620000145881, 1620000398440	Export Tariff 16	770	1620000366713, 1630000402252, 1630000402261	Site 16		7264.58	5.53	5.53				
Import Tariff 17	540	1620000273477, 1620000398413	Export Tariff 17	740	1620000366680, 1630000402299, 1630000402304	Site 17	0.907	2859.08	4.31	4.31				
Import Tariff 18	550	1620000145915, 1620000398422	Export Tariff 18	750	1620000366699, 1630000403070, 1630000403089	Site 18	0.092	3144.99	5.14	5.14				
Import Tariff 19	810	1620000622316	Export Tariff 19	820	1620000622325	Site 19	0.079	1429.54	6.63	6.63				
Import Tariff 20	830	1620000828143	Export Tariff 20	840	1620000828134	Site 20		16.03	3.19	3.19	-2.279	2402.25	0.05	0.05
Import Tariff 21	960	1620000388390	Export Tariff 21	970	1620000388406	Site 21	0.023	308.39	1.48	1.48				
Import Tariff 22	370	1630000165174	Export Tariff 22	360	1630000165183	Site 22	0.155	2.15	4.14	4.14				
Import Tariff 23	410	1620001681340	Export Tariff 23	420	1620001681359	Site 23	0.508	2.88	2.94	2.94	-2.062	925.40	0.05	0.05

PAGE **42** OF **72** 

Import Unique Identifier	LLFC	Import MPANs/MSIDs	Export Unique Identifier	LLFC	Export MPANs/MSIDs	Name	Import Super Red unit charge (p/kWh)	Import fixed charge (p/day)	Import capacity charge (p/kVA/day)	Import exceeded capacity charge (p/kVA/day)	Export Super Red unit charge (p/kWh)	Export fixed charge (p/day)	Export capacity charge (p/kVA/day)	Export exceeded capacity charge (p/kVA/day)
Import Tariff 24	430	1620001638558	Export Tariff 24	440	1620001638567	Site 24	0.136	1.77	2.96	2.96				
Import Tariff 25	340	1630000215620	Export Tariff 25	350	1630000215630	Site 25	0.264	10.17	2.78	2.78				
Import Tariff 26	480	1620000703611	Export Tariff 26	490	1620000703620	Site 26	2.240	1.95	5.73	5.73				
Import Tariff 27	600	1620000297228	Export Tariff 27	590	1620000297237, 1620000297237	Site 27	0.078	19.59	1.98	1.98				
Import Tariff 28	980	1620000390840	Export Tariff 28	990	1620000390850	Site 28	0.039	1.65	2.38	2.38				
Import Tariff 29	280	1630000474610	Export Tariff 29	290	1630000474683	Site 29		48.16	1.66	1.66		12522.84	0.05	0.05
Import Tariff 30	260	1630000799836	Export Tariff 30	270	1630000799845	Site 30	0.155	6.39	2.64	2.64		633.82	0.05	0.05
Import Tariff 31	180	1640000177307	Export Tariff 31	190	1640000177316	Site 31	1.752	118.50	1.80	1.80		7255.11	0.05	0.05
Import Tariff 32	200	1640000063195	Export Tariff 32	210	1640000063200	Site 32		4667.87	1.00	1.00		6024.88	0.05	0.05
Import Tariff 33	140	1640000082620	Export Tariff 33	150	1640000082630	Site 33	0.147	4.32	2.50	2.50		647.49	0.05	0.05
Import Tariff 34	160	1640000082286	Export Tariff 34	170	1640000082295	Site 34	0.477	9.54	3.32	3.32		877.24	0.05	0.05
Import Tariff 35	950	1620000279707	Export Tariff 35	-		Site 35	0.031	27786.73	5.07	5.07				
Import Tariff 36	910	1600000169151	Export Tariff 36	-		Site 36		178.25	9.76	9.76				
Import Tariff 37	920	1600000168859	Export Tariff 37	-		Site 37		178.25	4.07	4.07				

Import Unique Identifier	LLFC	Import MPANs/MSIDs	Export Unique Identifier	LLFC	Export MPANs/MSIDs	Name	Import Super Red unit charge (p/kWh)	Import fixed charge (p/day)	Import capacity charge (p/kVA/day)	Import exceeded capacity charge (p/kVA/day)	Export Super Red unit charge (p/kWh)	Export fixed charge (p/day)	Export capacity charge (p/kVA/day)	Export exceeded capacity charge (p/kVA/day)
Import Tariff 38	109	1630000015567, 163000015576, 163000015585, 163000015594, 1630000015619, 1630000015628, 1630000015637, 1630000187372, 1630000187381	Export Tariff 38			Site 38	5.142	1782.48	11.70	11.70				
Import Tariff 39	119	1630000031105, 1630000031114, 1640000183347	Export Tariff 39	-		Site 39	5.182	356.50	12.74	12.74				
Import Tariff 40	129	1600000148383, 1600000148392	Export Tariff 40	-		Site 40	0.105	178.25	4.20	4.20				
Import Tariff 41	139	1600000136244, 1620001287727	Export Tariff 41	-		Site 41	0.925	356.50	8.17	8.17				
Import Tariff 42	149	1620001231510, 1620001236332	Export Tariff 42	-		Site 42	1.597	2931.78	8.87	8.87				
Import Tariff 43	419	1600000138108	Export Tariff 43	-		Site 43	2.217	356.50	9.31	9.31				
Import Tariff 44	169	1600000132620, 1600000132630	Export Tariff 44	-		Site 44	2.068	1069.49	7.66	7.66				
Import Tariff 45	179	1620000531564, 1620000531582, 1620000531591	Export Tariff 45	-		Site 45	6.142	534.74	10.49	10.49				
Import Tariff 46	189	1600000137841, 1600000137850	Export Tariff 46	-		Site 46	1.776	7161.72	4.51	4.51				

PAGE **44** OF **72** 

Import Unique Identifier	LLFC	Import MPANs/MSIDs	Export Unique Identifier	LLFC	Export MPANs/MSIDs	Name	Import Super Red unit charge (p/kWh)	Import fixed charge (p/day)	Import capacity charge (p/kVA/day)	Import exceeded capacity charge (p/kVA/day)	Export Super Red unit charge (p/kWh)	Export fixed charge (p/day)	Export capacity charge (p/kVA/day)	Export exceeded capacity charge (p/kVA/day)
Import Tariff 47	199	1600000134831, 1600000134840	Export Tariff 47	-		Site 47	0.695	9102.19	5.95	5.95				
Import Tariff 48	209	1600000134901, 1600000134910	Export Tariff 48	-		Site 48	1.011	891.24	14.04	14.04				
Import Tariff 49	219	1600000155460	Export Tariff 49	-		Site 49	0.009	1479.47	2.21	2.21				
Import Tariff 50	229	1600000132392	Export Tariff 50	-		Site 50	1.183	356.50	4.28	4.28				
Import Tariff 51	239	1600000134850	Export Tariff 51	-		Site 51	0.279	356.50	10.66	10.66				
Import Tariff 52	249	1600000137318	Export Tariff 52	-		Site 52	0.498	356.50	3.30	3.30				
Import Tariff 53	259	1600000137674	Export Tariff 53	-		Site 53	3.597	178.25	11.53	11.53				
Import Tariff 54	369	1600000137823	Export Tariff 54	-		Site 54	1.958	356.50	8.78	8.78				
Import Tariff 55	289	1600000138516	Export Tariff 55	-		Site 55	2.517	178.25	3.60	3.60				
Import Tariff 56	299	1600000134822	Export Tariff 56	-		Site 56	0.763	9088.35	7.74	7.74				
Import Tariff 57	309	1600000134984	Export Tariff 57	-		Site 57	6.321	4563.51	5.64	5.64				
Import Tariff 58	319	1600000133856	Export Tariff 58	-		Site 58	1.908	178.25	7.25	7.25				
Import Tariff 59	329	1600000138924	Export Tariff 59	-		Site 59	1.786	356.50	13.18	13.18				
Import Tariff 60	339	1600000135064	Export Tariff 60	-		Site 60	4.533	356.50	12.79	12.79				
Import Tariff 61	349	1600000132036	Export Tariff 61	-		Site 61	2.728	8315.00	7.14	7.14				
Import Tariff 62	359	1600000132045	Export Tariff 62	-		Site 62	0.112	4632.49	5.90	5.90				
Import Tariff 63	269	1600000138311	Export Tariff 63	-		Site 63	0.541	6292.06	7.79	7.79				
Import Tariff 64	529	1600000177747, 1600000177756	Export Tariff 64	-		Site 64	3.275	356.50	7.52	7.52				
Import Tariff 65	389	1600000139087	Export Tariff 65	499	1620000174048	Site 65	1.932	89.21	10.64	10.64				
Import Tariff 66	439	1620000418238	Export Tariff 66	479	1620000366875	Site 66	3.636	0.71	2.56	2.56				

PAGE 45 OF 72

Import Unique Identifier	LLFC	Import MPANs/MSIDs	Export Unique Identifier	LLFC	Export MPANs/MSIDs	Name	Import Super Red unit charge (p/kWh)	Import fixed charge (p/day)	Import capacity charge (p/kVA/day)	Import exceeded capacity charge (p/kVA/day)	Export Super Red unit charge (p/kWh)	Export fixed charge (p/day)	Export capacity charge (p/kVA/day)	Export exceeded capacity charge (p/kVA/day)
Import Tariff 67	159	1620000370375, 1620000401378	Export Tariff 67	489	1620000370366	Site 67	1.793	111.58	3.67	3.67				
Import Tariff 68	110	1640000199737	Export Tariff 68	120	1640000199746	Site 68	2.539	14.48	4.66	4.66		1234.53	0.05	0.05
Import Tariff 69	220	1640000264119	Export Tariff 69	230	1640000264128	Site 69	0.492	18.25	4.35	4.35		486.70	0.05	0.05
Import Tariff 70	080	1640000264146	Export Tariff 70	090	1640000264155	Site 70	0.256	42.57	2.38	2.38		805.04	0.05	0.05
Import Tariff 71	040	1640000295385	Export Tariff 71	050	1640000295394	Site 71	0.469	20.41	3.47	3.47		1561.47	0.05	0.05
Import Tariff 72	060	1640000319177	Export Tariff 72	070	1640000319159	Site 72	0.512	6.34	2.68	2.68		400.70	0.05	0.05
Import Tariff 73	068	1640000319186	Export Tariff 73	078	1640000319168	Site 73	0.512	6.34	2.59	2.59		400.70	0.05	0.05
Import Tariff 74	020	1640000408836	Export Tariff 74	030	1640000408845	Site 74	0.380	105.25	2.01	2.01		12735.52	0.05	0.05
Import Tariff 75	010	1640000478026	Export Tariff 75	100	1640000478035	Site 75	0.733	23.31	3.57	3.57		6257.93	0.05	0.05
Import Tariff 76	088	1640000458483	Export Tariff 76	098	1640000458517	Site 76	0.221	9.18	5.35	5.35		1376.90	0.05	0.05
Import Tariff 77	237	1640000618819	Export Tariff 77	227	1640000618828	Site 77	0.167	55.97	2.96	2.96		2798.65	0.05	0.05
Import Tariff 78	257	1640000553612	Export Tariff 78	247	1640000553621	Site 78	0.062	19.27	2.14	2.14		3324.87	0.05	0.05
Import Tariff 79	277	1640000541148	Export Tariff 79	267	1640000541157	Site 79	0.554	19.69	4.74	4.74		1969.24	0.05	0.05
Import Tariff 80	297	1640000541166	Export Tariff 80	287	1640000541175, 1640000582320	Site 80	1.760	2.19	8.50	8.50		404.86	0.05	0.05
Import Tariff 81	187	1640000541732	Export Tariff 81	177	1640000541741	Site 81	0.539	4.65	4.20	4.20		402.39	0.05	0.05
Import Tariff 82	207	1640000605243	Export Tariff 82	197	1640000605252	Site 82	0.380	10.18	3.38	3.38		396.87	0.05	0.05
Import Tariff 83	MSID 7016	MSID 7016	Export Tariff 83	MSID 7016	MSID 7016	Site 83		1.59	1.42	1.42				
Import Tariff 84	MSID 7039, 7040	MSID 7039, 7040	Export Tariff 84	MSID 7039, 7040	MSID 7039, 7040	Site 84		1265.22	4.91	4.91				

PAGE **46** OF **72** 

Import Unique Identifier	LLFC	Import MPANs/MSIDs	Export Unique Identifier	LLFC	Export MPANs/MSIDs	Name	Import Super Red unit charge (p/kWh)	Import fixed charge (p/day)	Import capacity charge (p/kVA/day)	Import exceeded capacity charge (p/kVA/day)	Export Super Red unit charge (p/kWh)	Export fixed charge (p/day)	Export capacity charge (p/kVA/day)	Export exceeded capacity charge (p/kVA/day)
Import Tariff 85	MSID 7107	MSID 7107	Export Tariff 85	MSID 7107	MSID 7107	Site 85		1216.54	1.47	1.47				
Import Tariff 86	MSID 7252	MSID 7252	Export Tariff 86	MSID 7252	MSID 7252	Site 86		32.03	1.37	1.37		2402.25	0.05	0.05
Import Tariff 87	MSID 7249	MSID 7249	Export Tariff 87	MSID 7249	MSID 7249	Site 87		26.32	1.18	1.18		2407.97	0.05	0.05
Import Tariff 88	MSID 7241, 7242	MSID 7241, 7242	Export Tariff 88	MSID 7241, 7242	MSID 7241, 7242	Site 88		36.37	1.62	1.62				
Import Tariff 89	MSID 7244	MSID 7244	Export Tariff 89	MSID 7244	MSID 7244	Site 89		12.07	1.52	1.52				
Import Tariff 90	MSID 2037, 2038	MSID 2037, 2038	Export Tariff 90	-		Site 90	4.029		8.95	8.95				
Import Tariff 91	MSID 7156	MSID 7156	Export Tariff 91	-		Site 91	1.089		2.42	2.42				
Import Tariff 92	MSID 0437	MSID 0437	Export Tariff 92	-		Site 92			10.62	10.62				
Import Tariff 93	n/a	IDNO1 (PENL870)	Export Tariff 93	-		Site 93	0.033	657.05	3.54	3.54				
Import Tariff 94	n/a	IDNO2 (PENL869)	Export Tariff 94	-		Site 94	0.033	1540.27	2.72	2.72				
Import Tariff 95	307	1640000565627	Export Tariff 95	317	1640000565636, 1640000612668	Site 95	0.167	19.53	2.19	2.19	-0.450	1562.35	0.05	0.05
Import Tariff 96	327	1640000565645	Export Tariff 96	337	1640000565654	Site 96	0.128	5.03	2.03	2.03	-0.178	402.02	0.05	0.05
Import Tariff 97	347	1640000546261, 1640000612659	Export Tariff 97	357	1640000546270	Site 97		5.03	2.94	2.94		402.02	0.05	0.05
Import Tariff 98	367	1640000565478	Export Tariff 98	377	1640000565487	Site 98		12.33	3.29	3.29		394.71	0.05	0.05
Import Tariff 99	387	1640000565501	Export Tariff 99	397	1640000565510	Site 99		14.04	2.32	2.32		393.01	0.05	0.05

PAGE 47 OF 72

Import Unique Identifier	LLFC	Import MPANs/MSIDs	Export Unique Identifier	LLFC	Export MPANs/MSIDs	Name	Import Super Red unit charge (p/kWh)	Import fixed charge (p/day)	Import capacity charge (p/kVA/day)	Import exceeded capacity charge (p/kVA/day)	Export Super Red unit charge (p/kWh)	Export fixed charge (p/day)	Export capacity charge (p/kVA/day)	Export exceeded capacity charge (p/kVA/day)
Import Tariff 100	437	1640000598205, 1640000701732	Export Tariff 100	427	1640000598214, 1640000701723	Site 100	0.407	139.44	2.81	2.81		17318.22	0.05	0.05
Import Tariff 101	457	1640000580634, 1640000603050	Export Tariff 101	-		Site 101	0.266	814.09	2.98	2.98				
Import Tariff 102	417	1640000625036	Export Tariff 102	407	1640000625045	Site 102	0.547	18.89	3.81	3.81		850.25	0.05	0.05
Import Tariff 103	467	1640000639298	Export Tariff 103	477	1640000639312	Site 103	2.868	21.13	3.39	3.39	-5.167	630.67	0.05	0.05
Import Tariff 104	108	1640000671751	Export Tariff 104	118	1640000671770	Site 104	2.868	28.95	3.39	3.39	-5.167	691.38	0.05	0.05
Import Tariff 105*	539	tbc	Export Tariff 105	-		Site 105	2.402	10959.71	2.08	2.08				
Import Tariff 106	549	1640000624636 1640000626545	Export Tariff 106	-		Site 106	1.252	8378.19	3.44	3.44				
Import Tariff 107	128	1640000612659	Export Tariff 107	138	1640000612668	Site 107		5.03	2.52	2.52	-0.151	402.02	0.05	0.05
Import Tariff 108	599	1620000588296 1620000588310	Export Tariff 108	609	1620000588320 1620000588301	Site 108	2.148	318.30	2.76	2.76		38.20	0.05	0.05
Import Tariff 109	tbc	tbc	Export Tariff 109	tbc	tbc	Site 109	0.580	3840.50	7.56	7.56		3022.84	0.05	0.05
Import Tariff 110	487	1640000695390	Export Tariff 110	497	1640000695441	Site 110	0.035	859.47	1.78	1.78	-0.050	859.47	0.05	0.05
Import Tariff 111	517	1640000701732	Export Tariff 111	527	1640000701723	Site 111		10.86	1.99	1.99		445.14	0.05	0.05
Import Tariff 112	tbc	tbc	Export Tariff 112	tbc	tbc	Site 112	0.240	89.12	3.02	3.02	-1.698	89.12	0.05	0.05
Import Tariff 113	tbc	tbc	Export Tariff 113	tbc	tbc	Site 113		16.59	1.99	1.99		390.45	0.05	0.05
Import Tariff 114	tbc	tbc	Export Tariff 114	tbc	tbc	Site 114		8.79	1.99	1.99		873.08	0.05	0.05
Import Tariff 115	tbc	tbc	Export Tariff 115	tbc	tbc	Site 115		5.03	1.99	1.99		402.02	0.05	0.05
Import Tariff 116	tbc	tbc	Export Tariff 116	tbc	tbc	Site 116		193.17	1.99	1.99		4423.72	0.05	0.05
Import Tariff 117	tbc	tbc	Export Tariff 117	tbc	tbc	Site 117		16.59	1.99	1.99		390.45	0.05	0.05
Import Tariff 118	tbc	tbc	Export Tariff 118	tbc	tbc	Site 118		5.00	1.99	1.99		499.95	0.05	0.05

	PAGE <b>48</b> OF <b>72</b>	
ELECTRICITY NORTH WEST LIMITED	06/01/2020 V1.3	

Import Unique Identifier	LLFC	Import MPANs/MSIDs	Export Unique Identifier	LLFC	Export MPANs/MSIDs	Name	Import Super Red unit charge (p/kWh)	Import fixed charge (p/day)	Import capacity charge (p/kVA/day)	Import exceeded capacity charge (p/kVA/day)	Export Super Red unit charge (p/kWh)	Export fixed charge (p/day)	Export capacity charge (p/kVA/day)	Export exceeded capacity charge (p/kVA/day)
Import Tariff 119	tbc	tbc	Export Tariff 119	tbc	tbc	Site 119		27.77	1.93	1.93		653.41	0.05	0.05
Import Tariff 120	tbc	tbc	Export Tariff 120	tbc	tbc	Site 120	0.008	203.52	2.23	2.23	-0.659	203.52	0.05	0.05

\* Tariff will be invalid due to the addition of export at this site once, export is traded. Please see Appendix 6.

	PAGE <b>49</b> OF <b>72</b>	
ELECTRICITY NORTH WEST LIMITED	06/01/2020 V1.3	

# Annex 3 - Schedule of charges for use of the distribution system by preserved/additional LLF classes

None.

## Annex 4 - Charges applied to LDNOs with LV and HV end-users

	Electricit	y North West -	Effective fron	n 1 April 2019	- Final LDNO	tariffs			
Time Bands for Half Hou	rly Metered Pr	operties			Time	Bands for H	alf Hourly Unn	netered Prope	rties
Time periods	Red Time Band	Amber Time Band	Green Time Band				Black Time Band	Yellow Time Band	Green Time Band
Monday to Friday (Including Bank Holidays) All Year	16:00 to 19:00	09:00 to 16:00 19:00 to 20:30	00.00 - 09.00 20.30 - 24.00		Monday to Friday (Including Bank Ho March to October Ir			09.00 - 20.30	00.00 - 09.00 20.30 - 24.00
Saturday and Sunday All Year		16:00 to 19:00	00.00 - 16.00 19.00 - 24.00		Monday to Friday (Including Bank Ho November to Febru	lidays) ary Inclusive	16:00 to 19:00	09:00 - 16.00 19.00 - 20.30	00.00 - 09.00 20.30 - 24.00
Notes	All the ab	ove times are in UK C	Clock time		Saturday and Sund All year	lay		16:00 to 19:00	00.00 - 16.00 19.00 - 24.00
					Notes		All the above times a	re in UK Clock time	
Tariff name	Unique billing identifier	PCs	Unit charge 1 (NHH) or red/black charge (HH) p/kWh	Unit charge 2 (NHH) or amber/yellow charge (HH) p/kWh	Green charge(HH) p/kWh	Fixed charge p/MPAN/day	Capacity charge p/kVA/day	Exceeded capacity charge p/kVA/day	Reactive power charge p/kVArh
LDNO LV: Domestic Unrestricted		1	1.536	provin		2.27			
LDNO LV: Domestic Two Rate		2	1.796	0.498		2.27			
LDNO LV: Domestic Off Peak (related MPAN)		2	0.528						
LDNO LV: Small Non Domestic Unrestricted		3	1.447			2.27			
LDNO LV: Small Non Domestic Two Rate		4	1.514	0.472		2.27			
LDNO LV: Small Non Domestic Off Peak (related MPAN)		4	0.487						
LDNO LV: LV Medium Non-Domestic		5-8	1.412	0.458		11.63			
LDNO LV: LV Network Domestic			6.665	1.337	0.485	2.27			
LDNO LV: LV Network Non-Domestic Non-CT			6.122	1.254	0.474	2.27			
LDNO LV: LV HH Metered			4.615	0.986	0.444	9.03	2.10	3.25	0.095
LDNO LV: NHH UMS category A		8	2.274						
LDNO LV: NHH UMS category B		1	2.411						
LDNO LV: NHH UMS category C		1	3.182						
LDNO LV: NHH UMS category D		1	2.225						
LDNO LV: LV UMS (Pseudo HH Metered)			17.242	2.259	1.580				
LDNO LV: LV Generation NHH or Aggregate HH		8&0	-0.977			0.00			
LDNO LV: LV Generation Intermittent			-0.977			0.00			0.128
LDNO LV: LV Generation Non-Intermittent			-6.721	-1.033	-0.123	0.00			0.128
LDNO HV: Domestic Unrestricted		1	1.020			1.51			
LDNO HV: Domestic Two Rate		2	1.192	0.331		1.51			
LDNO HV: Domestic Off Peak (related MPAN)		2	0.351						
LDNO HV: Small Non Domestic Unrestricted		3	0.961			1.51			
LDNO HV: Small Non Domestic Two Rate		4	1.005	0.314		1.51			
LDNO HV: Small Non Domestic Off Peak (related MPAN)		4	0.323						
LDNO HV: LV Medium Non-Domestic		5-8	0.937	0.304		7.72			
LDNO HV: LV Network Domestic			4.424	0.888	0.322	1.51			
LDNO HV: LV Network Non-Domestic Non-CT			4.064	0.832	0.315	1.51			
LDNO HV: LV HH Metered			3.064	0.654	0.295	5.99	1.39	2.16	0.063
LDNO HV: LV Sub HH Metered			3.885	0.863	0.445	30.32	2.18	3.93	0.075
LDNO HV: HV HH Metered			3.377	0.810	0.503	78.92	2.33	4.58	0.059
LDNO HV: NHH UMS category A		8	1.510						
LDNO HV: NHH UMS category B		1	1.601						
LDNO HV: NHH UMS category C		1	2.112						
LDNO HV: NHH UMS category D		1	1.477						
LDNO HV: LV UMS (Pseudo HH Metered)			11.445	1.499	1.049				
LDNO HV: LV Generation NHH or Aggregate HH		8&0	-0.977			0.00			
LDNO HV: LV Sub Generation NHH		8	-0.781			0.00			
LDNO HV: LV Generation Intermittent			-0.977			0.00			0.128
LDNO HV: LV Generation Non-Intermittent			-6.721	-1.033	-0.123	0.00			0.128
LDNO HV: LV Sub Generation Intermittent			-0.781			0.00			0.107
LDNO HV: LV Sub Generation Non-Intermittent			-5.464	-0.803	-0.097	0.00			0.107
LDNO HV: HV Generation Intermittent			-0.565			0.00			0.083
LDNO HV: HV Generation Non-Intermittent			-4.094	-0.542	-0.068	0.00			0.083
LDNO HVplus: Domestic Unrestricted		1	0.878			1.30			
LDNO HVplus: Domestic Two Rate		2	1.026	0.285		1.30			

Electricit	v North West	- Effective from	1 April 2019 -	- Final LDNO tariffs

Time Bands for Half Hour	rly Metered Pr	operties			
Time periods	Red Time Band	Amber Time Band	Green Time Banc		
Monday to Friday (Including Bank Holidays) All Year	16:00 to 19:00	09:00 to 16:00 19:00 to 20:30	00.00 - 09.00 20.30 - 24.00		
Saturday and Sunday All Year		16:00 to 19:00	00.00 - 16.00 19.00 - 24.00		
Notes	All the ab	ove times are in UK Clock time			

Time Bands for H	alf Hourly Unn	netered Prope	rties				
	Black Time Band	Yellow Time Band	Green Time Band				
Monday to Friday (Including Bank Holidays) March to October Inclusive		09.00 - 20.30	00.00 - 09.00 20.30 - 24.00				
Monday to Friday (Including Bank Holidays) November to February Inclusive	16:00 to 19:00	09:00 - 16.00 19.00 - 20.30	00.00 - 09.00 20.30 - 24.00				
Saturday and Sunday All year		16:00 to 19:00	00.00 - 16.00 19.00 - 24.00				
Notes	All the above times are in UK Clock time						

Tariff name	Unique billing identifier	PCs	Unit charge 1 (NHH) or red/black charge (HH) p/kWh	Unit charge 2 (NHH) or amber/yellow charge (HH) p/kWh	Green charge(HH) p/kWh	Fixed charge p/MPAN/day	Capacity charge p/kVA/day	Exceeded capacity charge p/kVA/day	Reactive power charge p/kVArh
LDNO HVplus: Domestic Off Peak (related MPAN)		2	0.302						
LDNO HVplus: Small Non Domestic Unrestricted		3	0.827			1.30			
LDNO HVplus: Small Non Domestic Two Rate		4	0.865	0.270		1.30			
LDNO HVplus: Small Non Domestic Off Peak (related MPAN)		4	0.278						
LDNO HVplus: LV Medium Non-Domestic		5-8	0.807	0.261		6.64			
LDNO HVplus: LV Sub Medium Non-Domestic		5-8	2.240	0.486		74.61			
LDNO HVplus: HV Medium Non-Domestic		5-8	1.996	0.508		791.15			
LDNO HVplus: LV Network Domestic			3.808	0.764	0.277	1.30			
LDNO HVplus: LV Network Non-Domestic Non-CT			3.498	0.716	0.271	1.30			
LDNO HVplus: LV HH Metered			2.637	0.563	0.254	5.16	1.20	1.86	0.054
LDNO HVplus: LV Sub HH Metered			3.272	0.727	0.375	25.54	1.84	3.31	0.063
LDNO HVplus: HV HH Metered			2.813	0.675	0.419	65.73	1.94	3.81	0.049
LDNO HVplus: NHH UMS category A		8	1.299						
LDNO HVplus: NHH UMS category B		1	1.378						
LDNO HVplus: NHH UMS category C		1	1.818						
LDNO HVplus: NHH UMS category D		1	1.271						
LDNO HVplus: LV UMS (Pseudo HH Metered)			9.851	1.291	0.903				
LDNO HVplus: LV Generation NHH or Aggregate HH		8	-0.553			0.00			
LDNO HVplus: LV Sub Generation NHH		8	-0.518			0.00			
LDNO HVplus: LV Generation Intermittent			-0.553			0.00			0.072
LDNO HVplus: LV Generation Non-Intermittent			-3.805	-0.585	-0.070	0.00			0.072
LDNO HVplus: LV Sub Generation Intermittent			-0.518			0.00			0.071
LDNO HVplus: LV Sub Generation Non-Intermittent			-3.621	-0.532	-0.064	0.00			0.071
LDNO HVplus: HV Generation Intermittent			-0.565			6.68			0.083
LDNO HVplus: HV Generation Non-Intermittent			-4.094	-0.542	-0.068	6.68			0.083
LDNO EHV: Domestic Unrestricted		1	0.694			1.03			
LDNO EHV: Domestic Two Rate		2	0.812	0.225		1.03			
LDNO EHV: Domestic Off Peak (related MPAN)		2	0.239						
LDNO EHV: Small Non Domestic Unrestricted		3	0.654			1.03			
LDNO EHV: Small Non Domestic Two Rate		4	0.684	0.214		1.03			
LDNO EHV: Small Non Domestic Off Peak (related MPAN)		4	0.220						
LDNO EHV: LV Medium Non-Domestic		5-8	0.638	0.207		5.26			
LDNO EHV: LV Sub Medium Non-Domestic		5-8	1.772	0.384		59.04			
LDNO EHV: HV Medium Non-Domestic		5-8	1.579	0.402		626.01			
LDNO EHV: LV Network Domestic			3.013	0.605	0.219	1.03			
LDNO EHV: LV Network Non-Domestic Non-CT			2.768	0.567	0.214	1.03			
LDNO EHV: LV HH Metered			2.087	0.446	0.201	4.08	0.95	1.47	0.043
LDNO EHV: LV Sub HH Metered			2.589	0.575	0.297	20.21	1.46	2.62	0.050
LDNO EHV: HV HH Metered			2.225	0.534	0.331	52.01	1.54	3.02	0.039
LDNO EHV: NHH UMS category A		8	1.028						
LDNO EHV: NHH UMS category B		1	1.090						
LDNO EHV: NHH UMS category C		1	1.439						
LDNO EHV: NHH UMS category D		1	1.006						
LDNO EHV: LV UMS (Pseudo HH Metered)			7.795	1.021	0.714				
LDNO EHV: LV Generation NHH or Aggregate HH		8	-0.438			0.00			

	Electricity	/ North West	Effective fron	n 1 April 2019 -
Time Bands for Half Hour	ly Metered Pr	operties		ſ
Time periods	Red Time Band	Amber Time Band	Green Time Band	
Monday to Friday (Including Bank Holidays) All Year	16:00 to 19:00	09:00 to 16:00 19:00 to 20:30	00.00 - 09.00 20.30 - 24.00	N (1
Saturday and Sunday All Year		16:00 to 19:00	00.00 - 16.00 19.00 - 24.00	N (1
Notes	All the ab	ove times are in UK (	Clock time	S
				-

Time Bands for	Half Hourly Unn	netered Prope	rties
	Black Time Band	Yellow Time Band	Green Time Bar
Monday to Friday (Including Bank Holidays) March to October Inclusive		09.00 - 20.30	00.00 - 09.00 20.30 - 24.00
Monday to Friday (Including Bank Holidays) November to February Inclusive	16:00 to 19:00	09:00 - 16.00 19.00 - 20.30	00.00 - 09.00 20.30 - 24.00
Saturday and Sunday All year		16:00 to 19:00	00.00 - 16.00 19.00 - 24.00

Tariff name	Unique billing identifier	PCs	Unit charge 1 (NHH) or red/black charge (HH) p/kWh	Unit charge 2 (NHH) or amber/yellow charge (HH) p/kWh	Green charge(HH) p/kWh	Fixed charge p/MPAN/day	Capacity charge p/kVA/day	Exceeded capacity charge p/kVA/day	Reactive power charge p/kVArh
LDNO EHV: LV Sub Generation NHH		8	-0.410			0.00			
LDNO EHV: LV Generation Intermittent			-0.438			0.00			0.057
LDNO EHV: LV Generation Non-Intermittent			-3.010	-0.463	-0.055	0.00			0.057
LDNO EHV: LV Sub Generation Intermittent			-0.410			0.00			0.056
LDNO EHV: LV Sub Generation Non-Intermittent			-2.865	-0.421	-0.051	0.00			0.056
LDNO EHV: HV Generation Intermittent			-0.447			5.29			0.066
LDNO EHV: HV Generation Non-Intermittent			-3.239	-0.429	-0.054	5.29			0.066
LDNO 132kV/EHV: Domestic Unrestricted		1	0.580			0.86			
LDNO 132kV/EHV: Domestic Two Rate		2	0.678	0.188		0.86			
LDNO 132kV/EHV: Domestic Off Peak (related MPAN)		2	0.200						
LDNO 132kV/EHV: Small Non Domestic Unrestricted		3	0.547			0.86			
LDNO 132kV/EHV: Small Non Domestic Two Rate		4	0.572	0.178		0.86			
LDNO 132kV/EHV: Small Non Domestic Off Peak (related MPAN)		4	0.184						
LDNO 132kV/EHV: LV Medium Non-Domestic		5-8	0.533	0.173		4.39			
LDNO 132kV/EHV: LV Sub Medium Non-Domestic		5-8	1.481	0.321		49.32			
LDNO 132kV/EHV: HV Medium Non-Domestic		5-8	1.320	0.336		523.01			
LDNO 132kV/EHV: LV Network Domestic			2.517	0.505	0.183	0.86			
LDNO 132kV/EHV: LV Network Non-Domestic Non-CT			2.312	0.474	0.179	0.86			
LDNO 132kV/EHV: LV HH Metered			1.743	0.372	0.168	3.41	0.79	1.23	0.036
LDNO 132kV/EHV: LV Sub HH Metered			2.163	0.481	0.248	16.88	1.22	2.19	0.042
LDNO 132kV/EHV: HV HH Metered			1.859	0.446	0.277	43.45	1.28	2.52	0.032
LDNO 132kV/EHV: NHH UMS category A		8	0.859						
LDNO 132kV/EHV: NHH UMS category B		1	0.911						
LDNO 132kV/EHV: NHH UMS category C		1	1.202						
LDNO 132kV/EHV: NHH UMS category D		1	0.840						
LDNO 132kV/EHV: LV UMS (Pseudo HH Metered)			6.513	0.853	0.597				
LDNO 132kV/EHV: LV Generation NHH or Aggregate HH		8	-0.366			0.00			
LDNO 132kV/EHV: LV Sub Generation NHH		8	-0.342			0.00			
LDNO 132kV/EHV: LV Generation Intermittent			-0.366			0.00			0.048
LDNO 132kV/EHV: LV Generation Non-Intermittent			-2.515	-0.387	-0.046	0.00			0.048
LDNO 132kV/EHV: LV Sub Generation Intermittent			-0.342			0.00			0.047
LDNO 132kV/EHV: LV Sub Generation Non-Intermittent			-2.394	-0.352	-0.042	0.00			0.047
LDNO 132kV/EHV: HV Generation Intermittent			-0.374			4.42			0.055
LDNO 132kV/EHV: HV Generation Non-Intermittent			-2.706	-0.358	-0.045	4.42			0.055
LDNO 132kV: Domestic Unrestricted		1	0.437			0.65			
LDNO 132kV: Domestic Two Rate		2	0.511	0.142		0.65			
LDNO 132kV: Domestic Off Peak (related MPAN)		2	0.150						
LDNO 132kV: Small Non Domestic Unrestricted		3	0.412			0.65			
LDNO 132kV: Small Non Domestic Two Rate		4	0.431	0.134		0.65			
LDNO 132kV: Small Non Domestic Off Peak (related MPAN)		4	0.139						
LDNO 132kV: LV Medium Non-Domestic		5-8	0.402	0.130		3.31			
LDNO 132kV: LV Sub Medium Non-Domestic		5-8	1.115	0.242		37.14			
LDNO 132kV: HV Medium Non-Domestic		5-8	0.994	0.253		393.81			
LDNO 132kV: LV Network Domestic			1.895	0.380	0.138	0.65			
LDNO 132kV: LV Network Non-Domestic Non-CT			1.741	0.357	0.135	0.65			

Time Bands for Half	Hourly Metered Pr	operties					
Time periods Red Time Band Green Time Band Green Time Band							
Monday to Friday (Including Bank Holidays) All Year	16:00 to 19:00	09:00 to 16:00 19:00 to 20:30	00.00 - 09.00 20.30 - 24.00				
Saturday and Sunday All Year		16:00 to 19:00	00.00 - 16.00 19.00 - 24.00				
Notes	All the ab	All the above times are in UK Clock time					

l 2019 - Final LDNO tariffs								
Time Bands for Ha	alf Hourly Unm	etered Prope	rties					
	Black Time Band Yellow Time Band Green Time Ban							
Monday to Friday (Including Bank Holidays) March to October Inclusive		09.00 - 20.30	00.00 - 09.00 20.30 - 24.00					
Monday to Friday (Including Bank Holidays) November to February Inclusive	16:00 to 19:00	09:00 - 16.00 19.00 - 20.30	00.00 - 09.00 20.30 - 24.00					
Saturday and Sunday All year		16:00 to 19:00	00.00 - 16.00 19.00 - 24.00					
Notes	Notes All the above times are in UK Clock time							

							-		
Tariff name	Unique billing identifier	PCs	Unit charge 1 (NHH) or red/black charge (HH) p/kWh	Unit charge 2 (NHH) or amber/yellow charge (HH) p/kWh	Green charge(HH) p/kWh	Fixed charge p/MPAN/day	Capacity charge p/kVA/day	Exceeded capacity charge p/kVA/day	Reactive power charge p/kVArh
LDNO 132kV: LV HH Metered			1.313	0.280	0.126	2.57	0.60	0.92	0.027
LDNO 132kV: LV Sub HH Metered			1.629	0.362	0.187	12.71	0.92	1.65	0.031
LDNO 132kV: HV HH Metered			1.400	0.336	0.208	32.72	0.97	1.90	0.024
LDNO 132kV: NHH UMS category A		8	0.647						
LDNO 132kV: NHH UMS category B		1	0.686						
LDNO 132kV: NHH UMS category C		1	0.905						
LDNO 132kV: NHH UMS category D		1	0.633						
LDNO 132kV: LV UMS (Pseudo HH Metered)			4.904	0.642	0.449				
LDNO 132kV: LV Generation NHH or Aggregate HH		8	-0.275			0.00			
LDNO 132kV: LV Sub Generation NHH		8	-0.258			0.00			
LDNO 132kV: LV Generation Intermittent			-0.275			0.00			0.036
LDNO 132kV: LV Generation Non-Intermittent			-1.894	-0.291	-0.035	0.00			0.036
LDNO 132kV: LV Sub Generation Intermittent			-0.258			0.00			0.035
LDNO 132kV: LV Sub Generation Non-Intermittent			-1.802	-0.265	-0.032	0.00			0.035
LDNO 132kV: HV Generation Intermittent			-0.281			3.33			0.041
LDNO 132kV: HV Generation Non-Intermittent			-2.038	-0.270	-0.034	3.33			0.041
LDNO 0000: Domestic Unrestricted		1	0.155			0.23			
LDNO 0000: Domestic Two Rate		2	0.182	0.050		0.23			
LDNO 0000: Domestic Off Peak (related MPAN)		2	0.053						
LDNO 0000: Small Non Domestic Unrestricted		3	0.146			0.23			
LDNO 0000: Small Non Domestic Two Rate		4	0.153	0.048		0.23			
LDNO 0000: Small Non Domestic Off Peak (related MPAN)		4	0.049						
LDNO 0000: LV Medium Non-Domestic		5-8	0.143	0.046		1.18			
LDNO 0000: LV Sub Medium Non-Domestic		5-8	0.397	0.086		13.21			
LDNO 0000: HV Medium Non-Domestic		5-8	0.353	0.090		140.07			
LDNO 0000: LV Network Domestic			0.674	0.135	0.049	0.23			
LDNO 0000: LV Network Non-Domestic Non-CT			0.619	0.127	0.048	0.23			
LDNO 0000: LV HH Metered			0.467	0.100	0.045	0.91	0.21	0.33	0.010
LDNO 0000: LV Sub HH Metered			0.579	0.129	0.066	4.52	0.33	0.59	0.011
LDNO 0000: HV HH Metered			0.498	0.119	0.074	11.64	0.34	0.67	0.009
LDNO 0000: NHH UMS category A		8	0.230						
LDNO 0000: NHH UMS category B		1	0.244						
LDNO 0000: NHH UMS category C		1	0.322						
LDNO 0000: NHH UMS category D		1	0.225						
LDNO 0000: LV UMS (Pseudo HH Metered)			1.744	0.228	0.160				
LDNO 0000: LV Generation NHH or Aggregate HH		8	-0.098			0.00			
LDNO 0000: LV Sub Generation NHH		8	-0.092			0.00			
LDNO 0000: LV Generation Intermittent			-0.098			0.00			0.013
LDNO 0000: LV Generation Non-Intermittent			-0.674	-0.104	-0.012	0.00			0.013
LDNO 0000: LV Sub Generation Intermittent			-0.092			0.00			0.013
LDNO 0000: LV Sub Generation Non-Intermittent			-0.641	-0.094	-0.011	0.00			0.013
LDNO 0000: HV Generation Intermittent			-0.100			1.18			0.015
LDNO 0000: HV Generation Non-Intermittent			-0.725	-0.096	-0.012	1.18			0.015
				0.000	0.012				0.010

### Annex 5 - Schedule of line loss factors

Electricity North West - Final LLFs for year beginning 1 April 2019								
Time periods	Period 1	Period 2	Period 3	Period 4				
	Winter Peak	Winter Daytime	Night	Other				
Monday to Friday March to October			00:00 - 07:00	07:00 - 00:00				
Monday to Friday November to February	16:00 – 19:00	07:00 – 16:00 19:00 – 00:00	00:00 - 07:00					
Saturday and Sunday All Year			00:00 - 07:00	07:00 - 00:00				
Notes	All the above times are in UK Cloc	k time						

PA	GE 55 OF 72
ELECTRICITY NORTH WEST LIMITED	06/01/2020 V1.3

	Generic demand and generation LLFs										
	Metered voltage, respective periods and associated LLFCs										
Metered voltage         Period 1         Period 2         Period 3         Period 4         Associated LLFC											
Low- voltage network	1.108	1.096	1.084	1.091	11, 31, 41, 51, 61, 81, 91, 131, 161, 171, 191, 241, 431, 441, 451, 481, 511, 531, 581, 591, 631, 661, 751, 761, 771, 781, 791, 801, 811, 821, 831, 961, 971, 981, 851, 861, 841, 901						
Low- voltage substation	1.053	1.051	1.046	1.049	242, 432, 482, 752, 802, 962, 972, 982, 842						
High- voltage network	1.039	1.036	1.030	1.034	483, 753, 803, 973, 983, 843						

	PAGE <b>56</b> OF <b>72</b>	
ELECTRICITY NORTH WEST LIMITED	06/01/2020 V1.3	

	Generic demand and generation LLFs									
	Metered voltage, respective periods and associated LLFCs									
Metered voltage	Period 1	Period 2	Period 3	Period 4	Associated LLFC					
High- voltage substation	1.027	1.025	1.022	1.024	109, 119, 129, 139, 149, 159, 169, 179, 189, 199, 209, 219, 229, 239, 249, 259, 269, 289, 299, 309, 319, 329, 339, 349, 359, 369, 379, 389, 419, 439, 459, 469, 529, 539, 549, 579, 599, 619, 639, 659, 679, 699, 719, 739, 759, 779, 799, 479, 489, 499, 509, 519, 589, 609, 629, 649, 669, 689, 709, 729, 749, 769, 789, 809					
EHV 33 kV	1.021	1.020	1.017	1.019						
EHV 132 kV to 33 kV	1.015	1.014	1.012	1.013						
EHV 132 kV	1.010	1.009	1.007	1.008						

	EHV site specific LLFs									
Demand										
Site	Period 1	Period 2	Period 3	Period 4	Associated LLFC					
Site 1	1.032	1.032	1.032	1.032	610					
Site 2	1.002	1.002	1.002	1.002	500					
Site 3	1.012	1.012	1.012	1.012	650					
Site 4	1.053	1.053	1.053	1.053	660					
Site 5	1.024	1.024	1.024	1.024	640					
Site 6	1.015	1.015	1.015	1.015	700					
Site 7	1.035	1.035	1.035	1.035	900					
Site 8	1.003	1.003	1.003	1.003	670					
Site 9	1.005	1.005	1.005	1.005	320					
Site 10	1.019	1.019	1.019	1.019	850					
Site 11	1.014	1.014	1.014	1.014	450					
Site 12	1.000	1.000	1.000	1.000	460					
Site 13	0.999	0.999	0.999	0.999	680					
Site 14	1.007	1.007	1.007	1.007	520					
Site 15	1.073	1.073	1.073	1.073	510					
Site 16	1.013	1.013	1.013	1.013	530					

ELECTRICITY NORTH WEST LIMITED	

PAGE 58 OF 72 06/01/2020 V1.3

	EHV site specific LLFs									
Demand										
Site	Period 1	Period 2	Period 3	Period 4	Associated LLFC					
Site 17	1.019	1.019	1.019	1.019	540					
Site 18	1.077	1.077	1.077	1.077	550					
Site 19	1.008	1.008	1.008	1.008	810					
Site 20	1.011	1.011	1.011	1.011	830					
Site 21	1.000	1.000	1.000	1.000	960					
Site 22	1.000	1.000	1.000	1.000	370					
Site 23	1.000	1.000	1.000	1.000	410					
Site 24	1.000	1.000	1.000	1.000	430					
Site 25	1.000	1.000	1.000	1.000	340					
Site 26	1.000	1.000	1.000	1.000	480					
Site 27	1.000	1.000	1.000	1.000	600					
Site 28	1.000	1.000	1.000	1.000	980					
Site 29	1.000	1.000	1.000	1.000	280					
Site 30	1.000	1.000	1.000	1.000	260					
Site 31	1.005	1.005	1.005	1.005	180					
Site 32	1.000	1.000	1.000	1.000	200					

PAGE **59** OF **72** 

	EHV site specific LLFs									
Demand										
Site	Period 1	Period 2	Period 3	Period 4	Associated LLFC					
Site 33	1.000	1.000	1.000	1.000	140					
Site 34	1.000	1.000	1.000	1.000	160					
Site 35	1.008	1.008	1.008	1.008	950					
Site 36	1.010	1.010	1.010	1.010	910					
Site 37	1.000	1.000	1.000	1.000	920					
Site 68	1.000	1.000	1.000	1.000	110					
Site 69	1.000	1.000	1.000	1.000	220					
Site 70	1.000	1.000	1.000	1.000	80					
Site 71	1.000	1.000	1.000	1.000	40					
Site 72	1.000	1.000	1.000	1.000	60					
Site 73	1.000	1.000	1.000	1.000	68					
Site 74	1.000	1.000	1.000	1.000	20					
Site 75	1.000	1.000	1.000	1.000	10					
Site 76	1.000	1.000	1.000	1.000	88					
Site 77	1.000	1.000	1.000	1.000	237					
Site 78	1.000	1.000	1.000	1.000	257					

PAGE 60 OF 72

	EHV site specific LLFs										
		De	mand								
Site	Period 1	Period 2									
Site 79	1.000	1.000	1.000	1.000	277						
Site 80	1.000	1.000	1.000	1.000	297						
Site 81	1.000	1.000	1.000	1.000	187						
Site 82	1.000	1.000	1.000	1.000	207						
Site 84	0.990	0.990	0.990	0.990	MSID 7039 & 7040						
Site 85	0.999	0.999	0.999	0.999	MSID 7107						
Site 90	1.011	1.011	1.011	1.011	MSID 2037 & 2038						
Site 91	0.995	0.995	0.995	0.995	MSID 7156						
Site 92	1.009	1.009	1.009	1.009	MSID 0437						
Site 95	1.000	1.000	1.000	1.000	307						
Site 96	1.000	1.000	1.000	1.000	327						
Site 97	1.000	1.000	1.000	1.000	347						
Site 98	1.006	1.006	1.006	1.006	367						
Site 99	1.006	1.006	1.006	1.006	387						
Site 100	1.013	1.013	1.013	1.013	437						
Site 101	1.002	1.002	1.002	1.002	457						

PAGE 61 OF 72

	EHV site specific LLFs										
Demand											
Site	ite Period 1 Period 2 Period 3 Period 4										
Site 102	1.000	1.000	1.000	1.000	417						
Site 103	1.000	1.000	1.000	1.000	467						
Site 104	1.000	1.000	1.000	1.000	108						
Site 107	1.000	1.000	1.000	1.000	128						
Site 110	1.004	1.004	1.004	1.004	487						
Site 111	1.000	1.000	1.000	1.000	517						
tbc	0.994	0.994	0.994	0.994	MSID 7350						

	EHV site specific LLFs									
Generation										
Site	Period 1         Period 2         Period 3         Period 4         Associa									
Site 8	1.000	1.000	1.000	1.000	217					
Site 12	1.000	1.000	1.000	1.000	470					
Site 13	0.990	0.990	0.990	0.990	690					
Site 14	1.000	1.000	1.000	1.000	730					
Site 15	1.000	1.000	1.000	1.000	720					

	PAGE <b>62</b> OF <b>72</b>
ELECTRICITY NORTH WEST LIMITED	06/01/2020 V1.3

	EHV site specific LLFs										
		Gene	eration								
Site	Period 1	Period 2									
Site 16	0.999	0.999	0.999	0.999	770						
Site 17	1.001	1.001	1.001	1.001	740						
Site 18	1.001	1.001	1.001	1.001	750						
Site 19	1.001	1.001	1.001	1.001	820						
Site 20	1.000	1.000	1.000	1.000	840						
Site 21	0.995	0.995	0.995	0.995	970						
Site 22	0.992	0.992	0.992	0.992	360						
Site 23	0.994	0.994	0.994	0.994	420						
Site 24	0.992	0.992	0.992	0.992	440						
Site 25	0.977	0.977	0.977	0.977	350						
Site 26	0.993	0.993	0.993	0.993	490						
Site 27	0.999	0.999	0.999	0.999	590						
Site 28	0.998	0.998	0.998	0.998	990						
Site 29	0.989	0.989	0.989	0.989	290						
Site 30	0.994	0.994	0.994	0.994	270						
Site 31	0.999	0.999	0.999	0.999	190						

PAGE 63 OF 72

	EHV site specific LLFs										
		Gene	eration								
Site	Period 1	Period 2									
Site 32	1.000	1.000	1.000	1.000	210						
Site 33	0.991	0.991	0.991	0.991	150						
Site 34	1.010	1.010	1.010	1.010	170						
Site 68	1.002	1.002	1.002	1.002	120						
Site 69	1.013	1.013	1.013	1.013	230						
Site 70	0.982	0.982	0.982	0.982	90						
Site 71	1.012	1.012	1.012	1.012	50						
Site 72	0.996	0.996	0.996	0.996	70						
Site 73	0.996	0.996	0.996	0.996	78						
Site 74	0.992	0.992	0.992	0.992	30						
Site 75	1.000	1.000	1.000	1.000	100						
Site 76	0.983	0.983	0.983	0.983	98						
Site 77	0.994	0.994	0.994	0.994	227						
Site 78	0.999	0.999	0.999	0.999	247						
Site 79	0.991	0.991	0.991	0.991	267						
Site 80	0.998	0.998	0.998	0.998	287						

PAGE 64 OF 72

	EHV site specific LLFs										
		Gene	eration								
Site	Period 1	Period 2									
Site 81	0.994	0.994	0.994	0.994	177						
Site 82	0.992	0.992	0.992	0.992	197						
Site 84	0.990	0.990	0.990	0.990	MSID 7039 & 7040						
Site 85	0.999	0.999	0.999	0.999	MSID 7107						
Site 90	1.011	1.011	1.011	1.011	MSID 2037 & 2038						
Site 91	0.995	0.995	0.995	0.995	MSID 7156						
Site 92	1.009	1.009	1.009	1.009	MSID 0437						
Site 95	0.998	0.998	0.998	0.998	317						
Site 96	0.998	0.998	0.998	0.998	337						
Site 97	0.997	0.997	0.997	0.997	357						
Site 98	0.909	0.909	0.909	0.909	377						
Site 99	0.909	0.909	0.909	0.909	397						
Site 100	0.987	0.987	0.987	0.987	427						
Site 102	0.996	0.996	0.996	0.996	407						
Site 103	0.996	0.996	0.996	0.996	477						
Site 104	0.997	0.997	0.997	0.997	118						

PAGE 65 OF 72

	EHV site specific LLFs										
Generation											
Site         Period 1         Period 2         Period 3         Period 4         Asso											
Site 107	0.998	0.998	0.998	0.998	138						
Site 110	0.993	0.993	0.993	0.993	497						
Site 111	0.990	0.990	0.990	0.990	527						
tbc	1.000	1.000	1.000	1.000	710						
tbc	0.999	0.999	0.999	0.999	507						
tbc	0.994	0.994	0.994	0.994	MSID 7350						

PAGE 66 OF 72
ELECTRICITY NORTH WEST LIMITED 06/01/2020 V1.3

	Electricity North West - Effective from 1 April 2019 - Final with LLFs, amended for SoLR claim, new sites new designated EHV charges													
Import Unique Identifier	LLFC	Import MPANs/MSIDs	Export Unique Identifier	LLFC	Export MPANs/MSIDs	Name	Import Super Red unit charge (p/kWh)	Import fixed charge (p/day)	Import capacity charge (p/kVA/day)	Import exceeded capacity charge (p/kVA/day)	Export Super Red unit charge (p/kWh)	Export fixed charge (p/day)	Export capacity charge (p/kVA/day)	Export exceeded capacity charge (p/kVA/day)
Import Tariff 121	148	1640000796628	Export Tariff 121	158	1640000796637	Site 121	4.240	5.03	3.93	3.93	( 7.143)	402.15	0.05	0.05
Import Tariff 122	168	1640000796804	Export Tariff 122	178	1640000796813	Site 122	0.008	15.14	2.34	2.34	( 0.659)	605.53	0.05	0.05
Import Tariff 123	188	1640000795410	Export Tariff 123	198	1640000814427	Site 123		693.26	1.82	1.82		693.26	0.05	0.05
Import Tariff 124	208	1640000796585	Export Tariff 124	218	1640000796619	Site 124	0.085	22.46	2.05	2.05	( 0.636)	1,497.0 2	0.05	0.05
Import Tariff 125	228	1640000815625	Export Tariff 125	238	1640000817622	Site 125	0.783	203.59	3.28	3.28	( 2.771)	203.59	0.05	0.05
Import Tariff 126	248	1640000850824	Export Tariff 126	258	1640000850842	Site 126	2.791	421.33	3.57	3.57	( 5.143)	421.33	0.05	0.05
Import Tariff 127	268	1640000850391	Export Tariff 127	278	1640000850407	Site 127	1.739	19.50	1.91	1.91	( 1.739)	974.89	0.05	0.05
Import Tariff 128	288	1640000850364	Export Tariff 128	298	1640000850373	Site 128	1.767	22.38	1.91	1.91	( 1.767)	1,118.8 6	0.05	0.05
Import Tariff 2	500	1620000772484	Export Tariff 2	507	1640000719215	Site 2	0.205	858.03	5.21	5.21	( 1.085)	363.01	0.05	0.05
Import Tariff 129	579	1640000603060 1640000603079	Export Tariff 129	589	1640000603088 1640000603097	Site 129	0.580	3,841.72	2.33	2.33		3,023.8 0	0.05	0.05
Import Tariff 130	MSID 7350		Export Tariff 130	MSID 7350		Site 130			1.51	1.51	( 0.039)		0.05	0.05

## Annex 6 - Addendum to charging statement detailing charges for new Designated EHV Properties

ELECTRICITY NORTH WEST LIMITED

PAGE 67 OF 72

	Electricity North West - Effective from 1 April 2019 - Final with LLFs, amended for SoLR claim, new sites new designated EHV charges													
Import Unique Identifier	LLFC	Import MPANs/MSIDs	Export Unique Identifier	LLFC	Export MPANs/MSIDs	Name	Import Super Red unit charge (p/kWh)	Import fixed charge (p/day)	Import capacity charge (p/kVA/day)	Import exceeded capacity charge (p/kVA/day)	Export Super Red unit charge (p/kWh)	Export fixed charge (p/day)	Export capacity charge (p/kVA/day)	Export exceeded capacity charge (p/kVA/day)
Import Tariff 131	MSID 7364, MSID 7365		Export Tariff 131	MSID 7364, MSID 7365		Site 131		27.77	1.93	1.93		653.41	0.05	0.05
Import Tariff 132	MSID 7362, MSID 7363		Export Tariff 132	MSID 7362, MSID 7363		Site 132		16.59	1.99	1.99		390.45	0.05	0.05
Import Tariff 133	MSID 7358, MSID 7359		Export Tariff 133	MSID 7358, MSID 7359		Site 133		16.59	1.99	1.99		390.45	0.05	0.05
Import Tariff 134	539	1640000565041 1640000565097 1640000565102 1640000565111	Export Tariff 134	629	1640000565050 1640000565088	Site 134	2.471	10,271.88	2.01	2.01	( 2.457)	687.04	0.05	0.05
Import Tariff 135	368	1640000905093	Export Tariff 135	378	1640000905109	Site 135	0.004	24.47	1.98	1.98	( 0.403)	3,915.0 7	0.05	0.05

	Electricity North West - Effective from 1 April 2019 - Final with LLFs, amended for SoLR claim, new sites new designated EHV charges													
Import Unique Identifier	LLFC	Import MPANs/MSIDs	Export Unique Identifier	LLFC	Export MPANs/MSIDs	Name	Import Super Red unit charge (p/kWh)	Import fixed charge (p/day)	Import capacity charge (p/kVA/day)	Import exceeded capacity charge (p/kVA/day)	Export Super Red unit charge (p/kWh)	Export fixed charge (p/day)	Export capacity charge (p/kVA/day)	Export exceeded capacity charge (p/kVA/day)
Import Tariff 136	308	1640000855292	Export Tariff 136	318	1640000855308	Site 136	1.814	38.58	2.79	2.79	( 3.066)	1,543.0 2	0.05	0.05
Import Tariff 137	328	1640000892754	Export Tariff 137	338	1640000892763	Site 137	-	2,262.93	1.98	1.98	( 0.399)	2,262.9 3	0.05	0.05
Import Tariff 138	348	1640000904921	Export Tariff 138	358	1640000904930	Site 138	1.333	93.78	3.21	3.21	( 3.167)	1,500.5 2	0.05	0.05

	Electricity North West - Effective from 1 April 2019 - Final with LLFs, amended for SoLR claim, new sites new designated EHV line loss factors													
Import Unique Identifier	LLFC	Import MPANs/MSIDs	Export Unique Identifier	LLFC	Export MPANs/MSIDs	Name	Import LLF period 1	Import LLF period 2	Import LLF period 3	Import LLF period 4	Export LLF period 1	Export LLF period 2	Export LLF period 3	Export LLF period 4
Import Tariff 121	148	1640000796628	Export Tariff 121	158	1640000796637	Site 121	1.011	1.011	1.011	1.011	0.998	0.998	0.998	0.998
Import Tariff 122	168	1640000796804	Export Tariff 122	178	1640000796813	Site 122	1.001	1.001	1.001	1.001	0.996	0.996	0.996	0.996

	PAGE <b>69</b> OF <b>72</b>	
ELECTRICITY NORTH WEST LIMITED	06/01/2020 V1.3	

	Electricity North West - Effective from 1 April 2019 - Final with LLFs, amended for SoLR claim, new sites new designated EHV line loss factors													
Import Unique Identifier	LLFC	Import MPANs/MSIDs	Export Unique Identifier	LLFC	Export MPANs/MSIDs	Name	Import LLF period 1	Import LLF period 2	Import LLF period 3	Import LLF period 4	Export LLF period 1	Export LLF period 2	Export LLF period 3	Export LLF period 4
Import Tariff 123	188	1640000795410	Export Tariff 123	198	1640000814427	Site 123	1.001	1.001	1.001	1.001	0.999	0.999	0.999	0.999
Import Tariff 124	208	1640000796585	Export Tariff 124	218	1640000796619	Site 124	1.003	1.003	1.003	1.003	0.994	0.994	0.994	0.994
Import Tariff 125	228	1640000815625	Export Tariff 125	238	1640000817622	Site 125	1.011	1.011	1.011	1.011	0.999	0.999	0.999	0.999
Import Tariff 126	248	1640000850824	Export Tariff 126	258	1640000850842	Site 126	1.005	1.005	1.005	1.005	0.998	0.998	0.998	0.998
Import Tariff 127	268	1640000850391	Export Tariff 127	278	1640000850407	Site 127	1.000	1.000	1.000	1.000	0.996	0.996	0.996	0.996
Import Tariff 128	288	1640000850364	Export Tariff 128	298	1640000850373	Site 128	1.007	1.007	1.007	1.007	0.998	0.998	0.998	0.998
Import Tariff 2	500	1620000772484	Export Tariff 2	507	1640000719215	Site 2	1.002	1.002	1.002	1.002	0.999	0.999	0.999	0.999
Import Tariff 129	579	1640000603060 1640000603079	Export Tariff 129	589	1640000603088 1640000603097	Site 129	1.027	1.025	1.022	1.024	1.027	1.025	1.022	1.024
Import Tariff 130	MSID 7350		Export Tariff 130	MSID 7350		Site 130	0.994	0.994	0.994	0.994	0.994	0.994	0.994	0.994
Import Tariff 131	MSID 7364, MSID 7365		Export Tariff 131	MSID 7364, MSID 7365		Site 131	0.997	0.997	0.997	0.997	0.997	0.997	0.997	0.997

	Electricity North West - Effective from 1 April 2019 - Final with LLFs, amended for SoLR claim, new sites new designated EHV line loss factors													
Import Unique Identifier	LLFC	Import MPANs/MSIDs	Export Unique Identifier	LLFC	Export MPANs/MSIDs	Name	Import LLF period 1	Import LLF period 2	Import LLF period 3	Import LLF period 4	Export LLF period 1	Export LLF period 2	Export LLF period 3	Export LLF period 4
Import Tariff 132	MSID 7362, MSID 7363		Export Tariff 132	MSID 7362, MSID 7363		Site 132	0.998	0.998	0.998	0.998	0.998	0.998	0.998	0.998
Import Tariff 133	MSID 7358, MSID 7359		Export Tariff 133	MSID 7358, MSID 7359		Site 133	1.000	1.000	1.000	1.000	1.000	1.000	1.000	1.000
Import Tariff 134	539	1640000565041 1640000565097 1640000565102 1640000565111	Export Tariff 134	629	1640000565050 1640000565088	Site 134	1.027	1.025	1.022	1.024	1.027	1.025	1.022	1.024
Import Tariff 135	358	1640000905093	Export Tariff 135	368	1640000905109	Site 135	1.000	1.000	1.000	1.000	0.997	0.997	0.997	0.997
Import Tariff 136	308	1640000855292	Export Tariff 136	318	1640000855308	Site 136	1.000	1.000	1.000	1.000	0.995	0.995	0.995	0.995
Import Tariff 137	328	1640000892754	Export Tariff 137	338	1640000892763	Site 137	1.002	1.002	1.002	1.002	0.998	0.998	0.998	0.998

PAGE 71 OF 72

	Electricity North West - Effective from 1 April 2019 - Final with LLFs, amended for SoLR claim, new sites new designated EHV line loss factors													
Import Unique Identifier	LLFC	Import MPANs/MSIDs	Export Unique Identifier	LLFC	Export MPANs/MSIDs	Name	Import LLF period 1	Import LLF period 2	Import LLF period 3	Import LLF period 4	Export LLF period 1	Export LLF period 2	Export LLF period 3	Export LLF period 4
Import Tariff 138	348	1640000904921	Export Tariff 138	358	1640000904930	Site 138	1.000	1.000	1.000	1.000	0.997	0.997	0.997	0.997

	PAGE <b>72</b> OF <b>72</b>	
ELECTRICITY NORTH WEST LIMITED	06/01/2020 V1.3	